


When children first begin to crawl and walk, we often pay a lot of attention to their safety. As a child learns to move around, he also learns to avoid things that might harm him. Children who can see can avoid many dangers. But you need to be extra careful if a child cannot see well.

There are many things you can do to make your home safer and to teach your child about hazards. And by working together with people in your community, you can make your village or neighborhood safer for your child and others — often these changes will benefit many people.

## ► To help your child move about the house safely

Cover sharp corners on furniture, cupboards, and objects. Remember, not all dangerous corners and edges are at floor level.





Try to keep furniture and objects in the same place, both inside and outside your home. Tell your child if you move something.

## ► To help your child identify dangers

Warn your child about hazards such as fires, hot pans, and wet floors. Place a marker, like a mat, to help him know how close he can come.

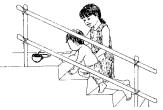


## To help your child move safely when the ground is not flat

Make the floor as even as you can by fixing holes and bumps.



Put railings next to stairs inside and outside your home. Put a gate across the stairway until he can crawl or walk up and down safely.




These are a few examples. You will find your own safety problems and solutions in your home. For more information about helping your child move about safely, see Chapter 10 on "Movement."




We were worried that we wouldn't think of all the dangers our child might find. Then our older children suggested that they close their eyes and walk slowly around our house so they could find safety problems. Afterward we all talked about ways we could make our home safer.

## To make the area outside your home more safe

Cover all open wells, ditches, and holes. Show your child where these are and explain what and why they are there.



Put a barrier between your house and a busy street until your child learns to stay away from traffic. A sign can also remind people to drive slowly.



If you know other parents with blind children you can work on safety together. Try meeting with your neighbors to discuss how the community can be made safer for all children. (See Chapter 15 for information about parents groups.)

