

# England in the Golden Age



**Teacher Guide** 



## England in the Golden Age

**Teacher Guide** 



#### **Creative Commons Licensing**

#### This work is licensed under a

Creative Commons Attribution-NonCommercial-ShareAlike



#### You are free:

to Share—to copy, distribute, and transmit the work to Remix—to adapt the work

#### Under the following conditions:

Attribution – You must attribute the work in the following manner:

This work is based on an original work of the Core Knowledge® Foundation (www.coreknowledge.org) made available through licensing under a Creative Commons Attribution-NonCommercial-ShareAlike 4.0 International License. This does not in any way imply that the Core Knowledge Foundation endorses this work.

**Noncommercial**—You may not use this work for commercial purposes.

**Share Alike**—If you alter, transform, or build upon this work, you may distribute the resulting work only under the same or similar license to this one.

#### With the understanding that:

For any reuse or distribution, you must make clear to others the license terms of this work. The best way to do this is with a link to this web page:

https://creativecommons.org/licenses/by-nc-sa/4.0/

Copyright © 2016 Core Knowledge Foundation www.coreknowledge.org

All Rights Reserved.

Core Knowledge®, Core Knowledge Curriculum Series<sup>™</sup>, Core Knowledge History and Geography<sup>™</sup> and CKHG<sup>™</sup> are trademarks of the Core Knowledge Foundation.

Trademarks and trade names are shown in this book strictly for illustrative and educational purposes and are the property of their respective owners. References herein should not be regarded as affecting the validity of said trademarks and trade names.

# England in the Golden Age

Table of Contents

Introduction	1	. 1
England in th	e Golden Age Sample Pacing Guide	. 14
Chapter 1	Elizabeth I	. 16
Chapter 2	Britannia Rules the Waves	. 27
Chapter 3	The Civil War	. 34
Chapter 4	The Puritan Ruler	. 40
Chapter 5	Merry Monarch and Brother	. 46
Chapter 6	The Glorious Revolution	. 52
Teacher Reso	urces	. 58

#### England in the Golden Age Teacher Guide

Core Knowledge Sequence History and Geography 5

#### **UNIT 6**

## Introduction

#### ABOUT THIS UNIT

#### The Big Idea

The 1500s and 1600s were a time of English expansion abroad and consolidation of

Parliamentary power at home.

This period of English history was full of conflicts. Conflicts about religion highlighted an even more basic conflict between Parliament and the king. These tensions resulted in a civil war, which then led to the execution of the king.

When the Catholic James II came to the throne, he was deposed and driven out of the country. Parliament chose new, solidly Protestant rulers and required their allegiance to a new Bill of Rights and the laws of Parliament before it would allow them to be crowned. After the Glorious Revolution, kings had less power, and Parliament had more. Great Britain was well on its way to becoming a constitutional monarchy.

#### What Students Should Already Know

Students in Core Knowledge schools should already be familiar with:

#### Grade 1

- English settlers
  - Story of the Lost Colony: Sir Walter Raleigh, Virginia Dare
  - Virginia: Jamestown, Captain John Smith, Pocahontas and Powhatan
  - Slavery, plantations in Southern colonies
  - Massachusetts: Pilgrims, Mayflower, Thanksgiving Day, Massachusetts Bay Colony, the Puritans

#### Grade 3

- The search for the Northwest Passage
  - John Cabot, Newfoundland
  - Champlain: "New France," Quebec
  - Henry Hudson, the Hudson River
- Geography
  - "New France" and Quebec, Canada; St. Lawrence River
  - The Great Lakes: Superior, Michigan, Huron, Erie, Ontario
- The thirteen colonies
  - Differences in climate and agriculture among the three colonial regions
  - Location of the thirteen colonies and important cities, such as Philadelphia, Boston, New York, Charleston
  - Southern colonies: Virginia (especially the story of Jamestown), Maryland, South Carolina, Georgia; the founders of these colonies, their reliance on slavery; the Middle Passage
  - New England colonies: Massachusetts (especially Pilgrims and Puritans), New Hampshire, Connecticut, Rhode Island; development of maritime economy and the influence of religion
  - Middle Atlantic colonies: New York, New Jersey, Pennsylvania, Delaware; the Dutch in New York; Penn and the Quakers in Pennsylvania

#### Grade 4

- England in the Middle Ages
  - Henry II: beginnings of trial by jury; murder of Thomas Becket in Canterbury Cathedral; Eleanor of Aquitaine
  - Magna Carta, King John, 1215
  - Parliament, beginning of representative government
  - The Hundred Years' War, Joan of Arc
  - The Black Death sweeps across Europe.

#### **Time Period Background**

This timeline provides an overview of key events related to the content of this unit. Use a classroom timeline with students to help them sequence and relate events that occurred from 1517 to 1689.

1517	Martin Luther posted his Ninety-five Theses.
1534	Henry VIII of England established the Church of England.
1558	Queen Elizabeth I began her almost half-century of rule.
1577–1580	Sir Francis Drake robbed other ships' treasures for Queen Elizabeth I.
1588	The Spanish Armada was defeated.
1588-1613	Playwright William Shakespeare wrote plays to entertain Elizabeth I and her successor.
1603	James VI of Scotland became King James I of England.
1607	A group of English colonists established Jamestown. Other English colonies in North America followed.
1625–1649	King Charles I reigned, after marrying the Catholic princess Henrietta Maria of France.
1642-1649	Supporters of the king fought supporters of Parliament in the English Civil War.

1645	Oliver Cromwell led Parliament's army to victory in the English Civil War.
1649	Charles I was tried and executed.
1653	Oliver Cromwell became Lord Protector.
1660	English Parliament invited Charles II back to England to be king, beginning the Restoration.
1666	Plague and fire created hardship and difficult times for many English people.
1688–1689	The transfer of power from James II to William and Mary became known as the Glorious Revolution.
1689	The English Bill of Rights limited the power of kings and queens in England.

#### What Students Need to Learn

- Henry VIII and the Church of England
- Elizabeth I
- British naval dominance
  - Defeat of the Spanish Armada
  - Sir Francis Drake
  - British exploration and North American settlements
- The English Revolution
  - King Charles I, Puritans, and Parliament
  - Civil War: Cavaliers and Roundheads
  - Execution of Charles I
  - Oliver Cromwell and the Puritan regime
  - The Restoration (1660): Charles II restored to the English throne, many Puritans leave England for North America
- The "Glorious Revolution" (also called the Bloodless Revolution)
  - King James II replaced by William and Mary
  - Bill of Rights: Parliament limits the power of the monarch

#### AT A GLANCE

#### The most important ideas in Unit 6 are:

- Henry VIII established the independence of the Church of England when he could not get his way with the Roman Catholic Church.
- Much of English history and politics during this period turns on questions regarding religion. The key debates were whether England should be Catholic or Protestant and whether the Church of England had been sufficiently reformed and purified of Catholic ideas and practices.
- The reign of Elizabeth I was a time of expansion abroad and peace and prosperity at home.
- Charles I's need for money brought him into conflict with Parliament; this conflict deteriorated into a civil war.
- The English Civil War pitted supporters of Charles I, known as Cavaliers, against supporters of greater Parliamentary control, known as Roundheads.
- Whatever advantages Charles I had at the beginning of the Civil War, he could not overcome Oliver Cromwell's leadership of the rebel army.
- During the late 1640s and 1650s, England was ruled as a republic, or commonwealth, with no king.
- Cromwell's Commonwealth could not survive after his death. In 1660, Charles II was invited to take the throne in this period known as the Restoration.
- The Glorious Revolution removed James II from the English throne in favor of Mary and William of Orange from the Netherlands, who agreed to rule under the English Bill of Rights.

#### What Teachers Need to Know

#### **England in the Golden Age**

#### Background

The two centuries from 1500 to 1700 were a particularly eventful time in the history of England. The nation struggled over religion, vacillated between Catholicism and Protestantism, defeated an invasion by Spain, became a sea power, embarked on worldwide colonization, fought a civil war, executed a king, transformed itself into a republic, restored the monarchy, drove a king from the throne because of his Catholicism, and finally emerged as a parliamentary government with strong checks on the power of the monarch. An understanding of this period of English history is particularly important for Americans because American politics of the Revolutionary era were based on issues and disagreements in the mother country.

Members of the House of Tudor were a family of Welsh descent that ruled England from 1485 until 1603. The first Tudor was Henry VII, who ruled from 1485 to 1509. He was the father of Henry VIII and the grandfather of Queen Elizabeth I. Henry VII took control of the monarchy after defeating Richard III in the War of the Roses (so-named because a red rose and a white rose were the symbols of the houses of Lancaster and York, respectively). The reign of the Tudors ended when Elizabeth, who did not have any children, died in 1603.

#### Henry VIII and the Church of England

By the time of the Renaissance, the Roman Catholic Church was the dominant religion in Europe. The head of the Church was the pope in Rome, who for a time wielded great power in Europe and could even control heads of state. As monarchs in the 1400s and 1500s shaped nation-states from their assorted feudal domains, they saw papal power as a threat to their new sovereignty.

Henry VIII of England did not begin his monarchy expecting to overthrow the Roman Catholic Church in England. In 1521, Henry published a work attacking the errors of Martin Luther's teachings. For this, Henry was given the title "Defender of the Faith" by a grateful pope. However, Henry's personal concerns eventually led him to abandon his staunch support of the Church.

In 1509, he married Catherine of Aragon, the daughter of Ferdinand and Isabella of Spain and the widow of his older brother Arthur. All their sons died in infancy. Only a daughter, Mary, born in 1516, survived. This worried Henry VIII. He was eager to have a male heir. Although a daughter could accede to the throne, Henry's concern was that a daughter would probably get married, at which point her property would transfer to her husband's control. If that happened, England might become part of the husband's kingdom. By the late 1520s, Henry had convinced himself that they had failed to have a son because Catherine had first been married to Henry's older brother. Henry asked the pope for an annulment because of Catherine's first marriage. By this time, Henry wanted to marry Anne Boleyn, a courtier.

The pope refused to annul the marriage for political as much as ecclesiastical reasons. The pope did not want to antagonize Catherine's nephew, the Holy Roman Emperor. Not to be denied, in 1529 Henry began taking steps to have Parliament declare the church in England separate from the church directed from Rome by the pope. Henry proceeded to marry Anne Boleyn and had his marriage to Catherine annulled in 1533. Their daughter, Elizabeth, was born the same year. The following year, Henry had Parliament pass the Act of Supremacy, which made the monarch the head of the Church of England (later known as the Anglican Church).

To build support among powerful Catholics, Henry had Parliament confiscate Church lands (e.g., monasteries and nunneries) and sold the lands, most of which were bought by members of the gentry class who wanted to own property.

In Europe at this time, people within a country were expected to practice the religion that their government approved. To do otherwise was to risk fines, imprisonment, and even death. All English subjects were expected to remain loyal to the Church of England, with Henry at its head, because the Church was the "official" or established church of the country. Henry VIII demanded that all Englishmen take an oath of allegiance to him as the head of the new church. Some people, including Sir Thomas More, the Lord Chancellor of England, remained loyal to the pope and refused to swear the oath. More was one of several executed for refusing the oath.

By 1539, Henry had launched a series of persecutions of English Catholics on the one hand and of extreme Protestants on the other. The former objected to the Church because of the break with Rome. The latter objected because they felt that Henry had not gone far enough in his break with Rome. Although Henry VIII had rejected papal authority, the Church at this point was still very similar to the Catholic Church in its doctrines, ceremonies, and hierarchy. Protestants, influenced by the ideas of John Calvin, thought Henry's reformation had not gone nearly far enough.

In addition to initiating the English Reformation, Henry VIII is famous for his series of six wives. After Catherine of Aragon (1509–1533) and Anne Boleyn (1533–1536), came Jane Seymour (1536–1537), Anne of Cleves (1540), Catherine Howard (1540–1542), and Catherine Parr (1543–1547). A well-known rhyme describes the fate of each wife:

Divorced, beheaded, died

Divorced, beheaded, survived.

#### **Protestant or Catholic?**

When Henry VIII died, it was unclear whether England would ultimately become a solidly Protestant country or revert to Catholicism. Henry's son with Jane Seymour, Edward VI, became king in 1547 when he was only nine years old. Although Henry had older children, Edward was next in line for the succession because he was a male. Edward's chief advisers were Protestant, and during Edward's reign, England became more solidly Protestant, introducing changes in doctrine, liturgy, and ceremonies. During Edward's brief rule, the *Book of Common Prayer* (a book of prayers) and *Forty-Two Articles of Religion* (the official statement of the articles of belief of the Church of England) were published. However, Edward VI lived for only a few years. He died of tuberculosis in 1553. In 1553 Mary I ascended to the throne. She was the daughter of Henry VIII and his first wife, Catherine of Aragon. Mary had been raised a Catholic, and she attempted to return England to Catholicism. She dissolved the Church of England, married a Spanish (Catholic) prince, and had many Protestants executed or severely punished, earning herself the name "Bloody Mary." Several hundred Protestants were burned at the stake during the last years of her reign, which ended in 1558.

To learn more about specific topics in this unit, use this link to download the CKHG Online Resource "About England in the Golden Age":

www.coreknowledge.org/ckhg-online-resources

#### **UNIT RESOURCES**

#### **Student Component**

England and the Golden Age Student Reader—six chapters

#### **Teacher Components**

*England in the Golden Age* Teacher Guide—six chapters. The guide includes lessons aligned to each chapter of the *England in the Golden Age* Student Reader, with a daily Check for Understanding and Additional Activities, such as literature connections and vocabulary practice, designed to reinforce the chapter content. A Unit Assessment, Performance Task Assessment, and Activity Pages are included at the end of this Teacher Guide in Teacher Resources, beginning on page 58.

- The Unit Assessment tests knowledge of the entire unit, using standard testing formats.
- The Performance Task Assessment requires students to apply and share the knowledge learned during the unit through either an oral or written presentation. In this unit, the presentation is written.
- The Activity Pages are designed to reinforce and extend content taught in specific chapters throughout the unit. These optional activities are intended to provide choices for teachers.

*England in the Golden Age* Timeline Image Cards—seventeen individual images depicting significant events and individuals related to England in the Golden Age. In addition to an image, each card contains a caption, a chapter number, and the Big Question, which outlines the focus of the chapter. You will construct a classroom Timeline with students over the course of the entire unit. The Teacher Guide will prompt you, lesson by lesson, as to which image card(s) to add to the Timeline. The Timeline will be a powerful learning tool enabling you and your students to track important themes and events as they occurred within this expansive time period.

#### Timeline

Some preparation will be necessary prior to starting the England in the Golden Age unit. You will need to identify available wall space in your classroom of approximately fifteen feet on which you can post the Timeline image cards over the course of the unit. The Timeline may be oriented either vertically or horizontally, even wrapping around corners and multiple walls, whatever works best in your classroom setting. Be creative—some teachers hang a clothesline so that the image cards can be attached with clothespins!

Create two time indicators or reference points for the Timeline. Write each of the following dates on sentence strips or large index cards:

- 1500s
- 1600s •

Affix these time indicators to your wall space, allowing sufficient space between them to accommodate the actual number of image cards that you will be adding to each time period as per the following diagram:

			15	00s				1600s		
	•	•	•	•	• •	• •	•	• • • •	• •	• •
Chapter	1	1	1	2	2 1	33	3	3 4 4 4	55	66

You will want to post all the time indicators on the wall at the outset before you place any image cards on the Timeline.

1500s



Introduction (Chapter 1)



Introduction (Chapter 1)



**Chapter 1** 





**Chapter 1** 

1500s

1600s





Chapter 2



Chapter 2



Chapter 3

1600s



**Chapter 3** 



Chapter 3 1600s



Chapter 3



Chapter 4



Chapter 4



Chapter 4





Chapter 5



Chapter 5





Chapter 6



Chapter 6

#### **Time to Talk About Time**

Before you use the Timeline, discuss with students the concept of time and how it is recorded. Here are several discussion points that you might use to promote discussion. This discussion will allow students to explore the concept of time.

- 1. What is time?
- 2. How do we measure time?
- 3. How do we record time?
- 4. How does nature show the passing of time? (Encourage students to think about days, months, and seasons.)
- 5. What is a specific date?
- 6. What is a time period?
- 7. What is the difference between a specific date and a time period?
- 8. What does CE mean?
- 9. What is a timeline?

#### Using the Teacher Guide

#### **Pacing Guide**

The *England in the Golden Age* unit is one of thirteen history and geography units in the Grade 5 Core Knowledge Curriculum Series<sup>™</sup>. A total of nine days have been allocated to the *England in the Golden Age* unit. We recommend that you do not exceed this number of instructional days to ensure that you have sufficient instructional time to complete all Grade 5 units.

At the end of this Introduction, you will find a Sample Pacing Guide that provides guidance as to how you might select and use the various resources in this unit during the allotted time. However, there are many options and ways that you may choose to individualize this unit for your students, based on their interests and needs. So, we have also provided you with a blank Pacing Guide that you may use to reflect the activity choices and pacing for your class. If you plan to create a customized pacing guide for your class, we strongly recommend that you preview this entire unit and create your pacing guide before teaching the first chapter.

#### **Reading Aloud**

In each chapter, the teacher or a student volunteer will read various sections of the text aloud. When you or a student reads aloud, always prompt students to follow along. By following along in this way, students become more focused on the text and may acquire a greater understanding of the content.

#### **Turn and Talk**

In the Guided Reading Supports section of each chapter, provide students with opportunities to discuss the questions in pairs or groups. Discussion opportunities will allow students to more fully engage with the content and will bring "to life" the themes or topics being discussed.

#### **Big Questions**

At the beginning of each Teacher Guide chapter, you will find a Big Question, also found at the beginning of each Student Reader chapter. The Big Questions are provided to help establish the bigger concepts and to provide a general overview of the chapter. The Big Questions, by chapter, are:

Chapter	Big Question
1	How did Queen Elizabeth I manage the conflicts between the Catholics and the Protestants?
2	Why might the Catholics in England have chosen to be loyal to their Protestant queen, rather than support King Philip of Spain?
3	Why did Parliament distrust Charles I and his wife Henrietta?
4	Why might Oliver Cromwell have once earned the reputation of being a dictator?
5	Why did many people not want James II to be king?
6	Why was a foreign ruler invited to invade England?

#### **Core Vocabulary**

Domain-specific vocabulary, phrases, and idioms highlighted in each chapter of the Student Reader are listed at the beginning of each Teacher Guide chapter in the order in which they appear in the Student Reader. Student Reader page numbers are also provided. The vocabulary, by chapter, are:

Chapter	Core Vocabulary
1	coronation, annul, persecute, ritual, custody, English Parliament, aristocrat, pageant
2	galleon, nobleman, ambassador, dub, resin, current
3	"divine right of kings," alliance, official, civil war, "country estate"
4	gentry, rank, treason, monarchy, republic, "public policy," dissolve, dictator
5	fugitive, Restoration, compromise, disband, convert, bubonic plague
6	English Channel, heir, bail, petition

#### **Activity Pages**

Activity Pages	The following activity pages can be found in Teacher Resources, pages 67–72. They are to be used with the chapter specified either for additional class work or for homework. Be sure to make sufficient copies for your students prior to conducting the activities.
AP 1.1 AP 1.2	Chapter 1—Tudor and Stuart Family Tree (AP 1.1)
AP 3.1 AP 5.1	Chapter 1—World Map (AP 1.2)
AP 6.1	<ul> <li>Chapter 3—Domain Vocabulary: Chapters 1–3 (AP 3.1)</li> </ul>

- Chapter 5—Domain Vocabulary: Chapters 4–5 (AP 5.1)
- Chapter 6—Match the Monarchs (AP 6.1)

#### **Additional Activities and Website Links**

An Additional Activities section, related to material in the Student Reader, may be found at the end of each chapter in this Teacher Guide. While there are many suggested activities, you should choose only one or two activities per chapter to complete based on your students' interests and needs. Many of the activities include website links, and you should check the links prior to using them in class.

#### **Fiction and Nonfiction Excerpts**

Use this link to download the CKHG Online Resources, where the specific links to the fiction and nonfiction excerpts and related activity pages may be found.

#### www.coreknowledge.org/ckhg-online-resources

These exerpts may be used with the chapter specified, either for additional classwork or at the end of the unit as review and/or a culminating activity. Be sure to make sufficient copies for your students prior to conducting the activities.

**Note:** These excerpts and their activities can also be found in Unit 4, *The Renaissance*.

#### **Fiction Excerpts**

- Chapter 1—From A Midsummer Night's Dream (FE 1)
- Chapter 1—The Language of Shakespeare (AP 1.3)

#### **Nonfiction Excerpt**

• Chapter 1—"Biography of William Shakespeare" (NFE 1)

#### **CROSS-CURRICULAR CONNECTIONS**

Language Arts	Music
<ul> <li>Drama</li> <li>A Midsummer's Night Dream (William Shakespeare)</li> </ul>	<ul> <li>Musical Connections</li> <li>A Midsummer's Night Dream (Felix Mendelssohn)</li> </ul>
	<b>Note:</b> This musical piece was written after the historical time period addressed in <i>England</i> <i>in the Golden Age</i> but could be listened to when/after students read Shakespeare's <i>A Midsummer</i> <i>Night's Dream</i>

#### Books

Aliki, William. Shakespeare and the Globe. New York: HarperCollins, 2000.

Stanley, Diane. *Bard of Avon: The Story of William Shakespeare*. New York: HarperCollins, 2015.

Stanley, Diane. *Good Queen Bess: The Story of Elizabeth I of England*. New York: HarperCollins, 2001.

Weiss, Jim. *The Queen's Pirate: Elizabeth I and Sir Francis Drake*. Charles City, VA: The Well-Trained Mind Press. Audio Recording.

Weiss, Jim. *Shakespeare for Children*. Charles City, VA: The Well-Trained Mind Press. Audio Recording.

The following primary link will take you to the link where you can purchase these audio recordings:

#### www.coreknowledge.org/ckhg-online-resources

#### **ENGLAND IN THE GOLDEN AGE SAMPLE PACING GUIDE**

For schools using the Core Knowledge Sequence and/or CKLA

TG–Teacher Guide; SR–Student Reader; AP–Activity Page; FE–Fiction Excerpt; NFE–Nonfiction Excerpt

#### Week 1

Day 1	Day 2	Day 3	Day 4	Day 5
England in the Golden	Age			
"Elizabeth I" Core Lesson (TG & SR, Chapter 1)	"'Biography of William Shakespeare'"and start "Exploring a <i>Midsummer Night's Dream</i> " (TG, Chapter 1, Additional Activities, NFE 1 & FE1)	Finish "Exploring a <i>Midsummer Night's Dream</i> " (TG, Chapter 1, Additional Activities, FE1)	"Britannia Rules the Waves" Core Lesson (TG & SR, Chapter 2)	"The Civil War" (TG & SR, Chapter 3)

CKLA

"Don Quixote" "Don Quixote"	"Don Quixote"	"Don Quixote"	"Don Quixote"
-----------------------------	---------------	---------------	---------------

#### Week 2

Day 6	Day 7	Day 8	Day 9
England in the Golder	n Age		
"The Puritan Ruler" (TG & SR, Chapter 4)	"Merry Monarch and Brother" (TG & SR, Chapter 5)	"The Glorious Revolution" (TG & SR, Chapter 6)	Unit Assessment

#### CKLA

"Don Quixote"

"Don Quixote"

"Don Quixote"

#### **ENGLAND IN THE GOLDEN AGE SAMPLE PACING GUIDE**

's Class

(A total of nine days have been allocated to the *England in the Golden Age* unit in order to complete all Grade 5 history and geography units in the Core Knowledge Curriculum Series<sup>™</sup>.)

Day 2	Day 3	Day 4	Day 5	
olden Age				

#### Week 2

Day 6	Day 7	Day 8	Day 9
England in the Golden Age			

### **CHAPTER 1**

## Elizabeth I

**The Big Question:** How did Queen Elizabeth I manage the conflicts between the Catholics and the Protestants?

#### **Primary Focus Objectives**

- ✓ Identify Henry VIII as the king who started the Church of England because he wanted to remarry and have a male heir. (**RI.5.2**)
- ✓ Explain why Elizabeth I became queen, following Mary I's death. (RI.5.2)
- ✓ Describe how Elizabeth I kept peace between the Catholics and Protestants in England. (RI.5.2)
- Understand the meaning of the following domain-specific vocabulary: coronation, annul, persecute, ritual, custody, English Parliament, aristocrat, and pageant. (RI.5.4)

#### What Teachers Need to Know

For background information, download the CKHG Online Resource "About Elizabeth":

www.coreknowledge.org/ckhg-online-resources

#### **Materials Needed**

Activity Pages	• Display and individual student copies of Tudor and Stuart Family Tree (AP 1.1)
	<ul> <li>Display and individual student copies of World Map (AP 1.2)</li> </ul>
AP 1.1 AP 1.2	<ul> <li>Individual student copies of Biography of William Shakespeare (NFE 1)</li> </ul>
	Individual student copies of From A Midsummer Night's Dream (FE 1)

#### Core Vocabulary (Student Reader page numbers listed below)

#### coronation, n. the ceremony or act of crowning a ruler (4)

*Example:* The queen's coronation was a grand celebration.

annul, v. to officially state that a marriage never existed under the law (6)
 *Example:* Henry VIII worked many years to have the pope annul his first marriage.

Variations: annuls, annulled, annulment

#### persecute, v. to treat people cruelly and unfairly (7)

*Example:* The king persecuted people who did not practice the same religion he did.

Variations: persecutes, persecuted, persecution

## **ritual**, **n**. an act or series of actions done in the same way in a certain situation, such as a religious ceremony (7)

*Example:* One example of a ritual is when the bride and groom each say "I do" during a wedding ceremony. *Variations:* rituals

#### custody, n. imprisonment or protective care (9)

*Example:* Elizabeth I kept her cousin Mary Queen of Scots in custody to prevent Mary from trying to overthrow her.

## **English Parliament, n.** the original law-making branch of the English government that is made up of the House of Lords and the House of Commons (9)

*Example:* During her reign, Queen Elizabeth worked closely with the English Parliament.

## **aristocrat**, **n**. a person of the upper or noble class whose status is usually inherited (11)

*Example:* Usually, only an aristocrat could be a regular member of a king or queen's court.

Variations: aristocrats, aristocracy

#### pageant, n. a show or play usually based on a legend or history (12)

*Example:* To honor Queen Elizabeth when she visited their district, the people often put on a pageant. *Variations:* pageants.

#### THE CORE LESSON 35 MIN

#### Introduce England in the Golden Age Student Reader

**5** MIN

Display and read the captions of the first two Timeline Cards, depicting Martin Luther and Henry VIII. Place both cards on the timeline in the early 1500s. Use the cards to prompt student recollections of the Reformation unit that students using the *Core Knowledge History and Geography* series recently completed. Explain that the effects of changes in religious thinking during the Reformation were also felt in England, the subject of this unit.

Distribute copies of the *England in the Golden Age* Student Reader, and suggest students take a few minutes to look at the cover and flip through the Table of Contents and illustrations in the book. Ask students to brainstorm individual words or simple phrases describing what they notice in the Table of Contents

and various illustrations; record this information in a list on the board or chart paper. Students will likely mention kings, queens, buildings, ships, and maps.

#### Introduce "Elizabeth I"



Display the World Map (AP 1.2) and have students find England. Point out to students that England is an island and that being separate from Europe has played a role in shaping its history.

Quickly review what students learned about Henry VIII in the Reformation unit. Henry VIII broke with the Catholic Church for personal reasons because the pope would not annul Henry's marriage to Catherine of Aragon. To get the divorce he wanted, Henry appointed his own Church officials and then married Anne Boleyn, who gave birth to Elizabeth. After being excommunicated by the Catholic Church, Henry established the Church of England with himself as its head. Tell students that the setting in the chapter they are about to read takes place in England about ten years after Henry VIII's death.

Display the Tudor and Stuart Family Tree (AP 1.1). Explain that this type of graphic, called a "family tree," is a way to show the relationships among various members of one or more families. Use the tree as a visual reference to describe the succession of individuals who ruled England following Henry VIII's death.

**Note:** The succession to the British throne following Henry VIII's death is complicated. Students are not expected to memorize a list of the kings and queens who followed Henry VIII. The Tudor and Stuart Family Tree (AP 1.1) and the information included in this chapter are provided to give students a general sense of the succession as starting first with Henry VIII's male heir, Edward VI, and then progressing to Henry's remaining children on the basis of their ages.

Locate Henry VIII on the tree. After having two daughters (Mary and Elizabeth) by two different wives, Henry finally had a son in his marriage to Jane Seymour. His son, Edward VI, who was a Protestant, became king after Henry's death and ruled for six years. Be sure students understand that even though Edward was one of Henry's younger children, he inherited the right to rule before his older sisters because he was a male.

After Edward VI died, Henry's oldest daughter, Mary, a Catholic, ruled for five years. Tell students that in this chapter they will read about an important change regarding who would rule England when Mary died.

Call attention to the Big Question, and encourage students to look for ways that Elizabeth I managed the conflicts between Catholics and Protestants in England.

#### Guided Reading Supports for "Elizabeth I"

25 MIN

**5** MIN

When you or a student reads aloud, **always** prompt students to follow along. By following along, students may acquire a greater understanding of the content. Remember to provide discussion opportunities.

#### Scaffold understanding as follows:

#### Invite a volunteer to read the three paragraphs of "Long Live the Queen."



AP 1.1





**SUPPORT**—Display the Tudor and Stuart Family Tree (AP 1.1). Have students find Mary and Elizabeth. Explain to students why Elizabeth inherited the English throne after Mary. (*Because there were no other male heirs, the crown passed to each of Henry's other children on the basis of their ages.*)

#### After the volunteer reads the text, ask the following question:

**EVALUATIVE**—What are at least two things suggested about Elizabeth's personality and character that you can infer from this section?

» Possible responses: Elizabeth was educated; Elizabeth was religious; Elizabeth was glad to become queen.

#### "A Dress of Gold and a Velvet Cape," Pages 4–6



Scaffold understanding as follows:

Invite a volunteer to read the first two paragraphs of "A Dress of Gold and a Velvet Cape" on page 4.

**CORE VOCABULARY**—Point out the vocabulary term *coronation* and **its definition at the bottom of the page.** Tell students that Elizabeth I used her *coronation*, or the ceremony at which she was crowned queen, to show her power and position as the new queen.

Have students read the rest of the section on pages 4–6 quietly to themselves or with a partner, being sure to look carefully at the illustration on page 5.



Page 5

#### After students read the text, ask the following questions:

## **LITERAL**—For her coronation, what did Elizabeth do to show her power as a monarch?

» She marched to London with more than one thousand people she had chosen as advisers and servants. She also made sure her coronation would be unforgettable by wearing extravagant clothing and a gold crown that looked like what only a queen or king would wear.

## **LITERAL**—What did Elizabeth do during the coronation ceremony to send a signal of peace and acceptance to both Catholics and Protestants?

» She included both Catholic and Protestant elements in the ceremony. The bishop who performed the ceremony was Catholic, but he read from the Protestant version of the Bible.

#### "A Dangerous Situation" and "Queen of her People, Bride of Her Nation," Pages 6–9











Scaffold understanding as follows:

**CORE VOCABULARY**—Read aloud the first paragraph of the section "A Dangerous Situation" on page 6, stopping to explain the vocabulary word *annul*.

Invite volunteers to take turns reading aloud the rest of the section "A Dangerous Situation" on pages 6–9.

**CORE VOCABULARY**—Pause to explain the vocabulary terms *persecute*, *ritual*, and *custody* as they are encountered in the text.

**SUPPORT**—After reading the section "A Dangerous Situation," display the Tudor and Stuart Family Tree (AP 1.1), and have students find the two Marys mentioned in this section: Mary Tudor and Mary Stuart (Mary Queen of Scots). Ask students how each Mary was related to Elizabeth and what they had in common. Why might Elizabeth have felt threatened by them?

» Mary Tudor was Elizabeth's half sister; Mary Stuart was Elizabeth's cousin. Both Marys were Catholic, and Elizabeth was Protestant. Mary Tudor had imprisoned Elizabeth for several months while Mary was queen. After Elizabeth became queen, Mary Queen of Scots made it clear she thought she should become queen instead of Elizabeth.

**CORE VOCABULARY**—Read aloud the section "Queen of Her People, Bride of Her Nation" on page 9, stopping to explain the Core Vocabulary term *English Parliament*.



deth enternee. Even after sie became queen, Eizabeth I had to be very careful. Another Mary, tits one known as Mary Staart or Mary Queen of Sonte, johted against Eizabeth. Mary, a Scottish queen, was the rise of Hinny W. Lib beleined that be hereful, not Eizabeth, belonged on the thronge of Ergland because the Catholic Chard mage to Eizabeth's mother.



Her Nation Throughout the first decades of her re

and the English Parliament uged her to many. They wanted her to have a child who could take the throne when he died. They also though that a woman could not rule as well as a man. Many ambitious men asked for her hand in marriage. Elizabeth argued, however, that marriage would only distract her from her many dut is queen. She considered England to be her husband and her famil

#### The Queen's Travels

Frequently in summer, Queen Bitzstehl and her court felt Load on journeys to the countrylack close meson was that her needs to escape from the hot, dirty, and zenely city. Loadon was the largest city in Longe at htt Time. It had insty thousand people and no severs, no running water, and no takits. Because there we no refrequence, load organization, foreight effort and understand mesons of the severs, load close the summer.

#### After you read the text, ask the following questions:

#### **LITERAL**—After she became queen, why did Elizabeth have her cousin, Mary Queen of Scots, brought to trial, and what was the outcome?

» Mary Queen of Scots was caught in a plot to have Elizabeth killed and was brought to trial and found guilty.

#### **INFERENTIAL**—Why did Elizabeth have to be careful, even as queen?

» Elizabeth had to be careful because there were people such as Mary Stuart who believed Elizabeth should never have been made queen.

## **LITERAL**—What did Elizabeth's advisers encourage her to do? How did Elizabeth respond?

» They wanted her to marry and produce an heir to the throne. Elizabeth refused, saying that marriage would distract her from being a queen.

#### "The Queen's Travels," Pages 9–12

I propie in Querne Elizabeth'n court was enough to ge. When her courters and their hornes aim/ed at min more than inity carlies of houses, they guiddy lable food. Although the queen's houses were even chill genoragies for their whole cauch. Some who wated on her had to skerp in terts on the was no plumbing, ware(r, easy way to dispose

scanne filty and even unheality Reople had to clear out to that are accould be cleaned up. The tip from one residence to another wars no small undertaking, eth at 10 typosity lower blanderk of cart and thousands "packhorses. Where Queen Elizabeth I traveled, more thin just comment of ficial accompande the Crocker doctors, capenders, songels to see and do bundry, and people to care for horses also making, the laggest in the careon include the queen's other and gives, documents, diske, linene, equipment, tools, or be maxyles reared had.

were the best and most widely used reads in England were very only today's standards. They were dirt reads that turned to ond in wet weather, in dry weather, deep ruits could by a cart were of treak it sads. The caravan of horses and carts could cover *nly* then or twelve miles a day, roughly the distance that someone agait cover on foci. Is Queen Elizabeth I traveled, the sometimes saved money by tacque an establish the houses of different or holes. It was very

Page 10



#### Scaffold understanding as follows:

#### Have students read the section to themselves or with a partner.

**CORE VOCABULARY**—Point out the vocabulary boxes for *aristocrat* and *pageant* on pages 11 and 12. Encourage students to refer to the boxes as they read.

#### After the students read the text, ask the following questions:

## **LITERAL**—What are two reasons Elizabeth traveled through the English countryside?

» She traveled to escape the heat, dirt, and smell of London, and to connect with her subjects, both noble and common.

#### LITERAL—What did the people do to honor Elizabeth during her visits?

» They held presentations and put on plays and pageants.

## **EVALUATIVE**—Do you think it was wise for Elizabeth I to journey frequently throughout the countryside?

» Possible response: It was wise as she was able to meet the common people, see how they lived, and listen to their concerns.

#### "Glorious Reign," Pages 12-13



the bit was not part of a plot against the Elizabeth demanded plotpy and the revented it. William Subargunes, and if the grants forgible ployneights, words ploy to entertial Elabeth. Composed needs areging for her to enjoy francis Chale sailed around the world for Ince De transformed forgible of the a land weakened by coefficients a unified bitggibant that could competent with might yapan and france for pones. Elabethen I nucled for forty-they again, from 158 to 1983, by the time she de skip bit had giben around name bear. It was a time of grant Elimatura and exploration, Dake. We remember it today as the Elabatehan rugs.

Page 13

Timeline

#### Scaffold understanding as follows:

#### Read aloud the section "Glorious Reign" on pages 12–13.

#### After you read the text, ask the following questions:

## **LITERAL**—How did Elizabeth combine practices of the Catholic and Protestant churches?

» In the Protestant Church of England, she had the priests wear robes as Catholic priests did, but they could marry. The Protestant services were in English, not Latin.

## **INFERENTIAL**—Mary I, who was queen before Elizabeth, was described as "Bloody Mary" because she persecuted Protestants who did not follow the Catholic Church. How would you describe Elizabeth I as a ruler?

» Students might describe Elizabeth as fair, practical, or tolerant. They should be able to identify examples in the text to support their answers.

## **LITERAL**—Why might Elizabeth's rule of England and this time period in history be called the "Elizabethan Age"?

- » Elizabeth unified and strengthened her kingdom. Her reign was a time of great literature and exploration, including the works of William Shakespeare and the exploits of Sir Francis Drake.
- Show students the two remaining Chapter 1 Timeline Image Cards. Read and discuss the captions.
- Review and discuss the Big Question: "How did Queen Elizabeth I manage the conflicts between the Catholics and the Protestants?"
- Post the images to the Timeline under the date referencing the 1500s; refer to the illustration in the Unit 6 Introduction for guidance on the placement of each image card to the Timeline.

#### CHECK FOR UNDERSTANDING 10 MIN

#### Ask students to:

- Write a short answer to the Big Question: "How did Queen Elizabeth I manage the conflicts between the Catholics and the Protestants?"
  - » Key points students should cite include: she included aspects of both the Catholic and Protestant religions in her coronation; she did

not persecute her subjects for their religious beliefs; she combined and introduced aspects of both the Catholic Church ceremony and the Protestant Church of England ceremony into the new Church of England she established in her reign.

• Choose one of the Core Vocabulary words (*coronation, annul, persecute, ritual, custody, English Parliament, aristocrat,* or *pageant*), and write a sentence using the word.

To wrap up the lesson, ask several students to share their responses.

#### **Additional Activities**

#### "Biography of William Shakespeare" (RI.5.1)

**25** MIN

**Materials Needed:** Sufficient copies of "Biography of William Shakespeare" (NFE 1)—Use this link to download the CKHG Online Resources for this unit, where the specific link to the nonfiction excerpt may be found:

#### www.coreknowledge.org/ckhg-online-resources

**Background for the Teacher:** For background information, download the CKHG Online Resource, "About Shakespeare."

Call on student volunteers to read the "Biography of William Shakespeare" (NFE 1) aloud. After students finish reading the excerpt, post the following questions, and have students write their responses:

- 1. What is one way that people refer to Shakespeare without using his name? Why do you think he received this nickname?
  - » People call him the Bard of Avon or the Bard. He probably received this nickname because of his popularity and the quality of his writing.
- 2. Why do some people believe William Shakespeare did not write his plays?
  - » He did not attend a university. Some argue that he was not educated well enough to write such amazing plays.
- 3. Why did William Shakespeare move to London?
  - » He wanted to become an actor.
- 4. What caused many theaters to close? What did William Shakespeare do at this time?
  - » The bubonic plague forced many theaters to close. Shakespeare wrote sonnets during this time.

#### 5. How would you describe the audience at the Globe Theater?

- The audience at the Globe Theater was very diverse. Wealthy people paid for seats in upper balconies that were shielded from the weather.
   People of lesser means sat on the ground. The crowd often grew rowdy and threw things at the performers.
- 6. What impact has William Shakespeare had on daily life and popular culture?
  - » Shakespeare is credited with having invented more than one thousand words. His works are still enjoyed today in their original form and as adaptations.

#### Exploring A Midsummer Night's Dream (RL.5.1, RL.5.10) ACTIVITY LENGTH FLEXIBLE

**Materials Needed:** Sufficient copies of From A Midsummer Night's Dream (FE 1), highlighters, signs with the characters' names that students can wear. Use this link to download the CKHG Online Resources for this unit, where the specific link to the fiction excerpt may be found:

#### www.coreknowledge.org/ckhg-online-resources

Background for the Teacher: For background information, download the CKHG Online Resource "About Shakespeare."

**Note:** Students will benefit from multiple readings of this excerpt from *A Midsummer Night's Dream*, first listening to the excerpt read aloud by the teacher and then reading it aloud themselves, with different students assigned the roles of different characters.

Distribute copies of From *A Midsummer Night's Dream* (FE 1). Read aloud the excerpt, as students follow along.

- As you read, it may be helpful to write each character's name on the board or chart paper as he or she is encountered, being sure to explain the relationships among the various characters.
- As you read aloud actual dialogue, read with the drama, rhythm, and intonation called for by the text to enhance students' understanding of the text and the many comic misunderstandings.
- Call attention to the actual dialogue of specific characters, noting the quotation marks, and pause to help students translate Shakespeare's archaic language into modern language.
- Pause to explain challenging vocabulary as it is encountered.
- Call attention to the fact that this excerpt is actually "a play within a play."

After you have finished reading, ask the following questions and have students respond orally:

#### 1. What is the setting of the story?

» The story takes place in Athens, Greece.

#### 2. Why are Hermia and Helena upset?

» Hermia is in love with Lysander but is supposed to marry Demetrius. Helena is in love with Demetrius, but Demetrius is in love with Hermia.

#### 3. Who else is in the woods, and what are they doing?

» A group of tradesmen are in the woods practicing for a performance for the duke. Titania, Oberon, and Puck (fairies) are also in the woods. Titania and Oberon are fighting, while Puck helps Oberon play a trick on Titania.

#### 4. What trouble does Puck cause?

» Puck mistakenly gives a love potion to Lysander, causing him to fall in love with Helena. He also gives Bottom, one of the actors, the head of a donkey. When Puck gives Titania a love potion, she falls in love with the donkey-headed man.

#### 5. How is the conflict in the story resolved?

» Puck and Oberon undo the effects of the love potion on Lysander so he returns to loving Hermia. They give Demetrius a love potion so he loves Helena. Then Hermia and Lysander and Helena and Demetrius are very content, and the duke allows them to marry on the same day as his own wedding.

## Assign character roles and sections of the excerpt to students. The following characters have speaking parts:

- Egeus
- Duke Theseus
- Hermia
- Lysander
- Helena
- Demetrius
- Francis Flute/Thisbe
- Oberon
- Titiana
- Puck
- Nick Bottom/Pyramus
- Snug
- Director (of the play within the play)

You may also assign one or more students the role of Narrator, to read the portions of the excerpt that are not dialogue, or you may prefer to take on this role.

The following characters have non-speaking parts but may be assigned to students to act out:

- Snout
- Athenians

Allow students time to practice their parts in small groups.

**Note:** It may be helpful to prepare signs with each character's name that students can wear as they practice and act out their part. You might also suggest that students use a highlighter to mark any dialogue that they will read.

Allow time for students to read and act out the excerpt in front of their classmates. As time permits, allow different students to take on and act out different roles, so that all students have a chance to participate.

#### The Language of Shakespeare (L.5.1)

**20** MIN



**Materials Needed:** Sufficient copies of The Language of Shakespeare (AP 1.3)—Use this link to download the CKHG Online Resources:

#### www.coreknowledge.org/ckhg-online-resources

**Background for the Teacher:** For background information, download the CKHG Online Resource "About Shakespeare."

Distribute copies of The Language of Shakespeare (AP 1.3) and read aloud to students. Students may complete the activity individually or with partners.

### **CHAPTER 2**

## Britannia Rules the Waves

**The Big Question:** Why might the Catholics in England have chosen to be loyal to their Protestant queen, rather than support King Philip of Spain?

#### **Primary Focus Objectives**

- ✓ Describe Sir Francis Drake's activities and his importance to Queen Elizabeth and England. (RI.5.2)
- Summarize British exploration during the Elizabethan era, including voyages to North America. (RI.5.2)
- ✓ Summarize the defeat of the Spanish Armada. (RI.5.2)
- Understand the meaning of the following domain-specific vocabulary: galleon, nobleman, ambassador, dub, resin, and current. (RI.5.4)

#### What Teachers Need to Know

For background information, download the CKHG Online Resource "About the English Navy":

www.coreknowledge.org/ckhg-online-resources

#### **Materials Needed**

#### Activity Pages

- Display and individual student copies of Tudor and Stuart Family Tree (AP 1.1)
- Display and individual student copies of World Map (AP 1.2)



Core Vocabulary (Student Reader page numbers listed below)

galleon, n. a large sailing ship, used as a warship or for trade (14)

*Example:* In the 1500s, Spanish galleons sailed the world's oceans. *Variation(s):* galleons

nobleman, n. a person of the upper class; an aristocrat (16)

**Example:** The nobleman welcomed Queen Elizabeth I to his estate during her travels.

Variation(s): noblemen

## **ambassador, n.** a person who is an official representative of his or her government in another country (16)

*Example:* The ambassador of France often visited Queen Elizabeth's court in England. *Variation(s):* ambassadors

#### dub, v. to officially make someone a knight (16)

*Example:* The king dubbed the soldier a knight in recognition of his bravery. *Variation:* dubbed

#### resin, n. a sticky substance that comes from trees and can be lit (18)

*Example:* Along the coast, Englishmen watching for invading ships burned resin to create warning lights for the inland towns.

## **current, n.** the ongoing movement of water, within a larger body of water, such as in a river or ocean (20)

*Example:* The strong current made swimming in the ocean difficult and dangerous. *Variation:* currents

#### THE CORE LESSON 35 MIN

#### Introduce "Britannia Rules the Waves"

**5** MIN

Explain to students that it was Henry VIII who started building England's navy, but it was Elizabeth I who used it. An important contributor to the increasing strength and presence of England's navy on the world's oceans was Francis Drake. Remind students that they already met Sir Francis Drake when they studied the Age of Exploration. Display Timeline Card 5 and post it on the Timeline, in the 1500s section. Use the image on the card to prompt student recollections of Drake.



AP 1.2

Tell students that Drake played an important role in England's dealings with Spain, a country with which England was increasingly in conflict. Display AP 1.2 and point out the locations of England and Spain. Ask students to describe the relative location of each nation. Call students' attention to the Big Question, and have them keep the question in mind as they read about the conflicts between Spain and England. When you or a student reads aloud, **always** prompt students to follow along. By following along, students may acquire a greater understanding of the content. Remember to provide discussion opportunities.

#### "Sir Francis Drake," Pages 14-16





#### Scaffold understanding as follows:

First read aloud the chapter title, "Britannia Rules the Waves," explaining that *Britannia* is another name for the country of England. Ask students to discuss what the chapter title might mean. Then, read aloud "Sir Francis Drake" on pages 14–16.

**CORE VOCABULARY**—Review with students the meaning of the words *galleon* and *nobleman* as they are encountered.

#### After you read the text, ask the following questions:

**LITERAL**—What did Francis Drake and other English sailors do to Spanish ships traveling back from the Spanish colonies to Spain?

» They attacked and robbed the Spanish ships of their riches.

#### LITERAL—What did the English and Queen Elizabeth think of Francis Drake?

» Queen Elizabeth and the English thought Drake was a brave and skilled sea commander, a hero.

#### LITERAL—What did many of the Spanish think of Francis Drake?

» The Spanish thought of Drake as a thief and a pirate.

## **LITERAL**—Was Francis Drake disliked by all of the Spanish who encountered him? How do you know?

» No, not all Spanish people disliked him. One Spanish nobleman described Drake as a "great navigator and commander," saying that Drake treated his fellow sailors well and earned their respect.

#### "Our Golden Knight," Pages 16–17

#### Scaffold understanding as follows:

**CORE VOCABULARY**—Preview with students the meaning of the words *ambassador* and *dub*, using the image on page 17 of Elizabeth dubbing Sir Francis Drake as support.

#### Ask students to read the section "Our Golden Knight" on pages 16–17 quietly to themselves or with a partner. Encourage students to refer to AP 1.2 as they read to identify different places mentioned in this section on the map.

Activity Page







ough their colonies had not succeeded, the d the Spanish. Spain had claimed North Am It had colonies in Mexico and in the areas o

Page 17

#### **SUPPORT**—Display AP 1.2. Point out the location of the Pacific Ocean. Remind students about what they learned during *The Age of Exploration*: Asia had spices and other valuable goods that Europeans wanted. Like the Spanish, the English wanted to establish trade routes around the tip of South America and across the Pacific Ocean to reach Asia to acquire these goods. On the map, trace the route that Spanish and English ships might have taken: through the Straits of Magellan, north along South America's western coast, across the Pacific to the Philippines, then to China or Indonesia. Return to England on the map. Starting at England's southwestern coast, trace a route across the Atlantic to the approximate location of Virginia and North Carolina on the eastern coast of North America. Tell students this is where Walter Raleigh tried to start his colony in the Americas. Ask what ocean Walter Raleigh had to cross to reach North America. (Atlantic)

#### After students read the text, ask the following questions:

LITERAL—Why did Elizabeth I make Francis Drake a knight?

» He brought back to England riches he'd taken from Spanish ships.

#### LITERAL—What did the Englishmen who explored the Pacific Ocean hope to do?

» They hoped to establish trade routes that would bring riches to themselves and England.

#### LITERAL—What did explorer Walter Raleigh do for Elizabeth I and England?

» He tried to start a colony in North America.

#### "The Invincible Armada," Pages 17-20



#### Scaffold understanding as follows:

Read aloud the first two paragraphs of the "The Invincible Armada" on pages 17–18.

#### After reading these paragraphs, ask students these questions:

**LITERAL**—How did the explorations of Englishmen such as Drake and Raleigh affect Spain?

» The explorations of Drake and Raleigh provided competition for Spain as it attempted to increase the Spanish empire and continue to control the seas. Drake and other Englishmen also stole the treasures that Spanish ships were carrying.

# **LITERAL**—What was one other reason for the tension and conflict between Spain and England?

» Mary Queen of Scots named the Spanish King Philip II as her successor to the English throne, and the pope offered King Philip gold if he conquered England.

# **CHALLENGE**—Display a copy of AP 1.1. Why do you think Mary Queen of Scots named the Spanish King Philip II as her successor to the English throne?

» Possible response: Philip was Catholic, like Mary Queen of Scots, and Mary wanted the English throne to be occupied by a Catholic monarch. Philip II had also been married to Mary I, who held the English throne before Elizabeth. Mary Queen of Scots may have thought that the throne should have passed to Mary I's husband instead of her half sister.

# Read aloud the last four paragraphs of the "The Invincible Armada" on pages 18–20.

**CORE VOCABULARY**—Review with students the meaning of the words *resin* and *current* as they are encountered in the text. Tell students that *resin* is a natural substance found on trees and is often called the "sap" or "gum" of a tree.

**SUPPORT**—After reading the last paragraph of this section, display the World Map (AP 1.2). Have students locate Spain, the English Channel, England, Scotland, and Ireland. Ask students to refer to these locations as they explain the role of the weather in the defeat of the Spanish Armada.

#### After you read the text, ask the following questions:

#### LITERAL—What event led Spain's King Philip to decide to invade England?

» Sir Francis Drake led a surprise attack and destroyed ships in a Spanish harbor.

# **EVALUATIVE**—Why do you think the pope backed Philip's plans to invade England?

» He wanted to see England returned to Catholicism.

# **EVALUATIVE**—How did the English sailors' knowledge of the currents help them fight the Spanish fleet?

» Because the English knew the currents of the waters where the battles took place, they could set empty ships on fire and let the ocean currents carry them toward the armada.



AP 1.1









# **EVALUATIVE**—What other advantage did the English have, and how did it help them defeat the armada?

» The English ships were small. They were easier to control and move than the large Spanish ships, which were huge and hard to move.

### "Prayer and Thanksgiving," Pages 20-21



#### Scaffold understanding as follows:

Have students read the two paragraphs of "Prayer and Thanksgiving" to themselves or with a partner.

#### After students read the text, ask the following questions:

LITERAL—What did Elizabeth do after the defeat of the Spanish Armada?

» Elizabeth declared a day of thanksgiving and urged people to go to church to thank God for the defeat of the Spanish, as she did.

# **INFERENTIAL**—What does it tell you, knowing that English Catholics did not rise up against Elizabeth during the battle of the Spanish Armada?

» It suggests that Elizabeth had made progress in healing the conflicts between the Catholics and the Protestants in England.

## Timeline

- Show students the Chapter 2 Timeline Card of the Spanish Armada. Read and discuss the caption.
- Review and discuss the Big Question: "Why might the Catholics in England have chosen to be loyal to their Protestant queen, rather than support King Philip of Spain?"
- Post the image of the Spanish Armada on the Timeline in the 1500s section; refer to the illustration in the Unit 6 Introduction for guidance on the placement of each image card to the Timeline.

#### Ask students to:

- Write a short answer to the Big Question: "Why might the Catholics in England have chosen to be loyal to their Protestant queen, rather than support King Philip of Spain?"
  - » Key points students should cite include: Elizabeth I did not persecute Catholics; she combined both Catholic and Protestant practices in the new Protestant Church of England that she developed; English Catholics may have been fearful of rule by a foreign king, even though he was Catholic.
- Choose one of the Core Vocabulary words (*galleon, nobleman, ambassador, dub, resin,* or *current*), and write a sentence using the word.

To wrap up the lesson, ask several students to share their responses.

# **CHAPTER 3**

# The Civil War

The Big Question: Why did Parliament distrust Charles I and his wife Henrietta?

## **Primary Focus Objectives**

- ✓ Describe who the Separatists and Puritans were and their different approaches to resolving their unhappiness with the Church of England. (RI.5.3)
- ✓ Summarize the events involving Charles I, his subjects in Scotland, and the English Parliament that led to the English Civil War. (RI.5.2)
- ✓ Identify and describe who the Cavaliers and Roundheads were. (RI.5.2)
- ✓ Understand the meaning of the following domain-specific vocabulary: *alliance, official, civil war;* and of the phrases "divine right of kings" and "country estate." (**RI.5.4**)

## What Teachers Need to Know

For background information, download the CKHG Online Resource "About the English Civil War":

www.coreknowledge.org/ckhg-online-resources

## **Materials Needed**

AP 1.1 AP 1.2

Activity Pages	•	Display and individual student copies of Tudor and Stuart Family Tree (AP 1.1)
	•	Display and individual student copies of World Map (AP 1.2)

#### **Core Vocabulary** (Student Reader page numbers listed below)

# "divine right of kings," (phrase) the belief that kings and queens have a God-given right to rule and that rebellion against them is a sin (22)

*Example:* Many of Europe's kings believed in the "divine right of kings" and refused to share their power with their subjects.

# **alliance**, **n**. an agreement between nations in which they work together toward a common goal or fight on the same side in a war (25)

*Example:* Marriage between royalty from two different countries was one way to create an alliance between those countries. *Variation:* alliances

#### official, n. a person who carries out a government duty (27)

*Example:* As an election official, it was Jose's job to make sure voters obeyed election laws. *Variation:* officials

civil war, n. a war between people who live in the same country (28)

*Example:* The English Civil War lasted for four years. *Variation:* civil wars

# "country estate," (phrase) a large home located on a large piece of land in the countryside (28)

*Example:* During her travels across England, Elizabeth I often stayed at her nobles' country estates. *Variation:* country estates

## THE CORE LESSON 35 MIN

## Introduce "The Civil War"

**5** MIN

Read aloud the title of this lesson and define the term "civil war." (a war between people who live in the same country) Explain that countries and their leaders face two different kinds of conflicts: external conflicts (conflicts with parties outside the country) and internal conflicts (conflicts between parties within the country). The Spanish Armada, which students read about in the previous chapter, was an example of an external threat and drew the people of England together.

What happens, however, when people are divided by an internal disagreement? Tell students that they will be learning more about what happened in England when it was faced with internal disagreements. Have students consider the Big Question and look for details about Parliament and Charles I as they read.

## **Guided Reading Supports for "The Civil War"**

**30** MIN

When you or a student reads aloud, **always** prompt students to follow along. By following along, students may acquire a greater understanding of the content. Remember to provide discussion opportunities.

#### "After Elizabeth," Page 22


Scaffold understanding as follows:

Activity Page



Read aloud "After Elizabeth" on page 22.

**SUPPORT**—Display the Tudor and Stuart Family Tree (AP 1.1), and have volunteers locate Elizabeth I and James VI of Scotland. Guide students to understand the family relationship between the two monarchs. (*They were cousins.*)



#### After you read the text, ask the following questions:

#### LITERAL—Whom did Elizabeth I name as her successor as she was dying?

» She named King James VI of Scotland, who in England was called James I.

#### **INFERENTIAL**—Why might that have been a surprise to many people?

» He was the son of her old enemy, Mary Queen of Scots.

#### "King James I," Pages 22-25



agreed on, however, was that a new translation of the Bible was needed. James ordered a new translation. The result was the King James Version, also known as the King James Bible it became one of the most widely read and quoted books in English.
In 1607, a group of English colonists settled in Virginia and named their colony Jamestown, after King James I. The Jamestown settlers endured many hardships. They finally succeeded in establishing the first permanent English colony in North America.
Around this same time, two groups of Protestants in England were unhappy with the Church of England. One group, called the Separatists, wanted to separate entirely from the Church of England. The other group decided they wanted to worship in a strender way the May Ghu are trace to the Sith of the Bible. There

wer called Puttans because they wanted to "purify" the Church 4 England. 1020 a group of 103 Separatists sailed to North America or create a colony. They settled in Pyrmouth, Massachuretts. 10 enember them toody as the Pylinne. In 1030 Englidh unitans, the paople who wanted to change or "purify" the hurch of England, settled in what is now Boston, Massachurett they built strum throughout "New Highdan". They generally

#### Scaffold understanding as follows:

**CORE VOCABULARY**—Preview with students the meaning of the phrase "divine right of kings."

#### Invite volunteers to read aloud "King James I" on pages 22–25.

**SUPPORT**—Review the differences between the Separatists (who became known as the Pilgrims when they settled in Plymouth, Massachusetts) and the Puritans. Point out the relationship between the words *purify* and *Puritan* as a way of helping students remember these differences.

#### After the volunteers read the text, ask the following questions:

#### LITERAL—What was the King James Bible?

» It was the new translation of the Bible ordered by King James I.

# **EVALUATIVE**—How were the two groups of English colonists who settled in what is now New England different?

» The Separatists wanted to separate from the Church of England, and they became known as Pilgrims. The Puritans wanted to purify or change the Church of England, and they lived daily life in plain and simple ways.

#### "Trouble All Around," Pages 25-27

#### Scaffold understanding as follows:

#### Activity Page

Page 24



**SUPPORT**— Display the Tudor and Stuart Family Tree (AP 1.1) and have volunteers locate James I of England (James VI of Scotland) and Charles I. Guide students to understand the family relationship between the two monarchs. (*They were father and son.*)

**CORE VOCABULARY**—Preview the meaning of the vocabulary word *alliance*.





#### Have students read "Trouble All Around" on pages 25–27 silently.

**SUPPORT**—After students read the text, draw students' attention to the end of the section and the word *Presbyterians*. Remind students that they learned about the Presbyterian Church in their study of the Reformation. While Presbyterians were Protestant, they did not share the beliefs of the Church of England. Instead, the Presbyterians were Calvinists—they followed the ideas of John Calvin—which gave them more in common with England's Puritans.

#### Then ask the following questions:

# **LITERAL**—What did Charles I fail to understand that Elizabeth I understood so well?

» The ruler of England needed the support of the people to stay on the throne.

#### LITERAL—Why did Charles I marry Henrietta Maria?

» He married her to form an alliance with France, the country ruled by her father.

# **LITERAL**—How did Charles's marriage create problems in the English government?

» Members of England's government were angered by the number of priests and other Catholics that Charles's wife brought with her to England.

# **INFERENTIAL**—What was the significance of Parliament having more Puritans or men who agreed with Puritan ideas?

» The Puritans, once having had little power, now had become a powerful group.

#### "A Prayer Book and a Civil War," Page 27

#### Scaffold understanding as follows:

Ask students to read "A Prayer Book and a Civil War " on page 27 with a partner, referring to the vocabulary box with the meaning of the word *official* if needed.





SUPPORT— After students read the text, display the World Map (AP 1.2). Have students locate England and Scotland. Point out the location of London on the inset map and the region of northern England. Note that when Charles I fled, he positioned himself between two enemies: Scotland to his north and Parliament in London to his south.



#### Then ask the following questions:

# **LITERAL**—What happened when Charles I ordered Presbyterians in Scotland to use the prayer book like the one used in the Church of England?

» A Scottish army marched into England.

#### LITERAL—Why did Charles flee London?

» He realized he had few supporters in Parliament and it was not safe for him to stay in London.

# **INFERENTIAL**—What effect do you think Parliament's refusal to give money to Charles I had on his power as king?

» It weakened the king's power.

#### "Roundheads and Cavaliers," Pages 28-29





## Timeline

#### Scaffold understanding as follows:

#### Read aloud "Roundheads and Cavaliers" on pages 28–29.

**CORE VOCABULARY**—Review with students the meaning of the terms *civil war* and "country estate" as they are encountered

#### After you read the text aloud, ask the following questions:

#### LITERAL—Who were the Cavaliers? Who were the Roundheads?

» The Cavaliers were Royalists or supporters of King Charles. The Roundheads were those who supported Parliament.

# **LITERAL**—How did the English Civil War worsen the daily lives of the people of England?

» Soldiers lived in crowded, dirty conditions. Diseases often started with the soldiers and then spread to nearby towns. Soldiers also demanded taxes, food, and livestock from English villagers.

- Show students the four Chapter 3 Timeline Image Cards. Read and discuss the captions, making particular note of any dates.
- Review and discuss the Big Question: "Why did Parliament distrust Charles I and his wife Henrietta?"

• Post the four images to the Timeline in the 1600s section. Refer to the illustration in the Unit 6 Introduction for guidance on the placement of each image card to the Timeline.

## CHECK FOR UNDERSTANDING 10 MIN

#### Ask students to:

- Write a short answer to the Big Question: "Why did Parliament distrust Charles I and his wife Henrietta?
  - » Key points students should cite include: Henrietta was a Catholic and brought a large group of priests and French Catholics to wait on her; many Puritans were members of the English Parliament, and Puritans distrusted Catholics.
- Choose one of the Core Vocabulary words (*alliance, official,* or *civil war*) or phrases ("divine right of kings" or "country estate"), and write a sentence using the word or phrase.

To wrap up the lesson, ask several students to share their responses.

## **Additional Activities**

#### Domain Vocabulary: Chapters 1–3 (RI.5.4, L.5.6)

**30** MIN

Activity Page



**Materials Needed:** Sufficient copies of the Domain Vocabulary: Chapters 1–3 (AP 3.1)

Distribute AP 3.1, Domain Vocabulary: Chapters 1–3, and direct students to match the definitions to the vocabulary terms they have learned in their reading about *England in the Golden Age*.

This activity may be assigned for homework.

# **CHAPTER 4**

# The Puritan Ruler

**The Big Question:** Why might Oliver Cromwell have once earned the reputation of being a dictator?

## **Primary Focus Objectives**

- ✓ Describe how the Puritan Oliver Cromwell rose to power in England. (RI.5.2, RI.5.3)
- Explain what led to the execution of Charles I. (RI.5.2)
- ✓ Summarize Oliver Cromwell's rule as Lord Protector. (RI.5.2)
- Understand the meaning of the following domain-specific vocabulary: gentry, rank, treason, monarchy, republic, dissolve, dictator; and of the phrase "public policy." (RI.5.4)

## **What Teachers Need to Know**

For background information, download the CKHG Online Resource "About Oliver Cromwell":

www.coreknowledge.org/ckhg-online-resources

## **Materials Needed**



• Display copy of Tudor and Stuart Family Tree (AP 1.1)

**Core Vocabulary** (Student Reader page numbers listed below)

**gentry**, **n**. people who own land and have high social standing but no titles of nobility (30)

Example: Oliver Cromwell's family was part of the English gentry.

rank, n. a position in a group or organization (32)

*Example:* As one of the debate club's best speakers, Jason held a high rank in the club.

#### treason, n. the crime of being disloyal to one's own country (34)

*Example:* In the 1600s, King Charles I was found guilty of treason and executed.

#### monarchy, n. a government led by a king or queen (36)

*Example:*. After the death of Queen Elizabeth, England and Scotland shared a monarchy with King James I as its leader.

# **republic, n.** a government in which people elect representatives to rule for them (36)

*Example:* The United States became a republic after the American Revolutionary War.

# "public policy," (phrase) laws or rules, both written and unwritten, that govern society (36)

*Example:* After the English Civil War, Cromwell enacted strict public policies based on Puritan beliefs. *Variation:* public policies

#### dissolve, v. to end something, such as an organization (37)

*Example:* The students at school voted to dissolve the rowing club. *Variation:* dissolves, dissolved

#### dictator, n. a ruler who has total control over the country (37)

*Example:* Because Oliver Cromwell held so much power and ruled so strictly, many historians think he was a dictator.

## THE CORE LESSON 35 MIN

## Introduce "The Puritan Ruler"

Explain to students that in this lesson they will be reading about the outcome of the English Civil War and the direction England took in the years that followed the war.

Direct students to the Big Question: Why might Oliver Cromwell have once earned the reputation of being a dictator? Tell students to note all of Cromwell's actions as ruler of England.

## **Guided Reading Supports for "The Puritan Ruler"**

When you or a student reads aloud, **always** prompt students to follow along. By following along, students may acquire a greater understanding of the content. Remember to provide discussion opportunities.

#### "The End of the War" and "Young Oliver Cromwell," Pages 30-32

#### Scaffold understanding as follows:

Read aloud "The End of the War" and the first paragraph of "Young Oliver Cromwell" on page 30.

**30** MIN

**5** MIN

Chapter 4 The Puritan Rule	r		
The End of the War The English Civil War dragged on for four years. One reason II tasted so long was that neither side really knew what it was doing. In those days, England had no standing army—that is, it had no permanent troops ready to go to win notice. Most of the men fighting on bo poorly trained.			
The few professional soldiers in the country four	aht on the side of		
the king. Even the commanders had very little e	operience on the		
battlefield. Yet there was one commander on Pa	rliament's side who		
had a talent for leadership. That man was Oliver	Cromwell		
Young Oliver Cromwell			
Oliver Cromwell was born four years before the	Vocabulary		
death of Queen Elizabeth L His family belonged gentry, n. people who own land and			
to the class of people called the gentry. Members	have high social		
Page 30	standing but no titles of nobility		



**CORE VOCABULARY**—Review with students the meaning of the word gentry as it is encountered. Explain that the gentry were similar to a "middle class." They had land and some social status, which put them above commoners on the social ladder, but they lacked the high status and titles of the nobility.

#### Invite a volunteer to read aloud the last two paragraphs of "Young Oliver Cromwell" on page 32.

#### After the volunteer reads the text, ask the following questions:

#### **INFERENTIAL**—How did the fact that the soldiers on both sides were poorly trained affect the outcome of the English Civil War?

» Possible responses: The war dragged on for four years; the fact that soldiers and even commanders had so little experience may have made Cromwell stand out even more.

#### LITERAL—How did Cromwell's family get their land?

» Henry VIII had rewarded a Cromwell family ancestor with a large land grant for being his adviser.

### "Cromwell in the Civil War," Pages 32-34

#### Scaffold understanding as follows:

**CORE VOCABULARY**—Preview with students the meaning of the vocabulary word rank.

#### Then ask students to read the section "Cromwell in the Civil War" on pages 32-34 quietly or with a partner.

#### After students read the text, ask the following questions:

#### **LITERAL**—How did Cromwell rise in rank in the civil war?

» He was good at organizing and leading the fighting troops, and his soldiers won battles.

#### **EVALUATIVE**—How did Cromwell's leadership reflect his Puritan beliefs and values?

» Possible responses: He exercised strict discipline. He did not allow swearing or drunkenness among his men.

#### well in the Civil War

Cromwell was not happy under the rule of Charles I. He did not approve of Charles's sympathy for Catholics. Also, Cromwell was a member of Parliament, which had its own troubles with the king.			
When the English Civil War began in 1642, together a troop of soldiers and led them As their captain, Cromwell demanded of h qualities he demanded of himself: selfless strict discipline.	to fight against Charles I. is men the same		
His troops won battle after battle, and Cn He began to build up Parliament's armles religious men to serve as soldiers. He tho would give them a reason to fight. He did or drunkenness among his troops. He promoted officers according to their	, trying to accept only ught that belief in God		
Page 32	in a group or organization		



#### "Treason!," Pages 34-35

And ensert used many of Commel's idea to create forgiand's first national annu, booms at the New Model Anny, Before the, upin of the direct series and the leng hole is advised and before in the one cancer y as a whole. It folds, the holy 1 Moyalit fores is a series of the New Model Anny Allenteen and the one that we because cancer particulated to a series and the one of the advancement to the one anny its members. New Work would parameter to be one at anong its members. New Work would parameter to be one at anong its members. New Work would parameter the one at anong its members is the one of the advancement to be the advancement to the form. A second, calculate the dire the Mondels dawn, and the Section parameter to be for housed for use the disagonement cance gain default and the parameter is the Mondels dawn and the Section parameter for housed (in ar cosh begain of the Section parameter) and the mades accore direct the first, promining to gain and singuparts. Comment and not leaders of the section of the section of uses. Comment and not leaders of the section section of the section of the treatment of the section section of the section of the treatment of the section section of the section of the treatment of the section section of the section of the treatment of the section section of the section of the treatment of the section section of the section of the treatment of the section section of the section of the treatment of the section section of the section of the treatment of the section section of the section of the treatment of the section section of the section of the treatment of the section section of the section of the treatment of the section section of the section of the treatment of the section of the section of the section of the section the section of the section the secti

Page 34



#### Scaffold understanding as follows:

**CORE VOCABULARY**—Point out the word *treason* in the section title and explain its meaning.

**Note:** Students in Core Knowledge schools may recall the word *treason* from their reading about Benedict Arnold and the American Revolution in Grade 4.

#### Have students read the section with a partner.

**SUPPORT**—Direct students' attention to the first sentence of the section, "Charles I believed that God meant for him to rule." Ask students what name is given to that belief. (*divine right of kings*)

#### After students read the text, ask the following questions:

LITERAL—What did Charles I promise the Scots in return for their support?

» He made a secret deal that he would share power with them if he regained the throne.

# **LITERAL**—Why was putting Charles I on trial for treason shocking to many English people?

» Many people believed in the divine right of kings. They could not accept that a king chosen by God to rule a country could betray that country and be tried for treason.

#### LITERAL—What was the verdict of the king's trial?

» He was found guilty.

# **INFERENTIAL**—What can you conclude from the fact that Cromwell's army prevented men opposed to the king's trial from attending the trial?

» Possible response: Cromwell was determined that the king be found guilty; Cromwell had risen to great power.

#### "The Ax Falls," Pages 35–36

#### Scaffold understanding as follows:

#### Read aloud "The Ax Falls" on pages 35–36.

**SUPPORT**—Remind students that never before had a European king or queen been tried and executed by his or her own people. That, in part, is why Charles I's conviction and execution were so shocking to many people.

#### After you read the text, ask the following question:

#### LITERAL—Why did Charles wear two shirts to his execution?

» It was a cold January day, and he did not want to shiver and cause the crowd to think he was afraid to die.

#### "Lord Protector," Pages 36-37



English landowners. But in England, Catholic other faith had a greater degree of religious Throughout his (he years a head of the country, he experimented with different form of government, trying to find one that workel, the got i did one plralment and then, two years later, he created a new one, which he late <b>disalved</b> . All one point, he appointed deven major generals to manage <b>different</b> stars of findand.		
None of the methods that Cromwell tried wou though, historians believe that his willingness things helped move finghand toward a more For about two hundred years after he died, hi remembered him largely as the man who killk a <b>dictator</b> .	to try different democratic system. owever, history	
Page 37		

#### Scaffold understanding as follows:

Ask student volunteers to read aloud the section "Lord Protector" on pages 36–37.

**CORE VOCABULARY**—Pause to explain the meaning of the terms and phrase *monarchy, republic*, "public policy," *dissolve*, and *dictator*.

**Note:** Students in Core Knowledge schools may recall the terms *republic* and *dictator* from their Grade 3 study of Ancient Rome.

**SUPPORT**—Review the differences between a monarchy and a republic. Students might recall studying the Roman Republic. While they have studied about many kings and queens, the term *monarchy* may be new to them. Use the term *monarchy* in reference to kings and queens they have already studied. When King Ferdinand and Queen Isabella ruled Spain, the type of government was known as a monarchy.

#### After students read the text, ask the following questions:

#### LITERAL—How did Cromwell become Lord Protector?

» The army made him head of the country after he refused to become king.

#### **EVALUATIVE**—Why might Cromwell's rule have been considered harsh?

» He implemented strict laws based on Puritan beliefs. He imposed harsh, often violent, policies on Catholics in Ireland.

#### **LITERAL**—For about two hundred years after his death, how was Cromwell remembered? How is he remembered by historians today?

» He was remembered as the man who executed a king and ruled as a dictator. Today, historians believe Cromwell helped England move toward a more democratic system.

# **LITERAL**—How did Cromwell help move England toward a more democratic government?

» He tried different forms of government.

## Timeline

- Show students the three Chapter 4 Timeline Image Cards. Read and discuss the captions, making particular note of any dates.
- Review and discuss the Big Question: "Why might Oliver Cromwell have once earned the reputation of being a dictator?"
- Post the images to the Timeline in the 1600s section. Refer to the illustration in the Unit 6 Introduction for guidance on the placement of each image card to the Timeline.

## CHECK FOR UNDERSTANDING 10 MIN

#### Ask students to:

- Write a short answer to the Big Question: "Why might Oliver Cromwell have once earned the reputation of being a dictator?"
  - » Key points students should cite include: he organized the trial and execution of King Charles I; he was harsh to Catholics in Ireland; he dissolved Parliament.
- Choose one of the Core Vocabulary words (*gentry, rank, treason, monarchy, republic, dissolve,* or *dictator*) or the phrase "public policy," and write a sentence using the word or phrase.

To wrap up the lesson, ask several students to share their responses.

## **CHAPTER 5**

# Merry Monarch and Brother

The Big Question: Why did many people not want James II to be king?

## **Primary Focus Objectives**

- ✓ Summarize the events that led to the Restoration. (RI.5.2)
- ✓ Explain the increased power of Parliament. (RI.5.1)
- ✓ Understand the meaning of the following domain-specific vocabulary: *fugitive, Restoration, compromise, disband, convert,* and *bubonic plague.* (RI.5.4)

## What Teachers Need to Know

For background information, download the CKHG Online Resource "About the Restoration":

www.coreknowledge.org/ckhg-online-resources

## **Materials Needed**

Activity Pages	<ul> <li>Display and individual student copies of the Tudor and Stu Tree (AP 1.1)</li> </ul>			
	•	Display and individual student copies of the World Map (AP 1.2)		
AP 1.1				
AP 1.2				

### **Core Vocabulary** (Student Reader page numbers listed below)

#### fugitive, n. a person who runs away or hides to avoid capture (40)

*Example:* When he was little more than a teenager, Charles II, the son of Charles I, was a fugitive from Parliament. *Variation:* fugitives

# **Restoration**, **n**. the historical period during which the monarchy was reestablished (41)

*Example:* Tired of the army's strict rule, many people hoped that the Restoration would bring peace to England.

# **compromise**, **n**. when each side in a dispute gives up some of its demands to reach an agreement (41)

*Example:* The two arguing brothers reached a compromise over which TV programs they would watch.

#### disband, v. to end a group or organization; dissolve (41)

*Example:* Because it had so few members, the chess club decided to disband. *Variations:* disbands, disbanded

#### convert, v. to change from one belief or religion to another (43)

*Example:* He was raised as a Protestant, but as an adult, James decided to convert to Catholicism.

Variations: converts, converted, converting

#### **bubonic plague, n.** a deadly disease spread by fleas on infected rodents (44) *Example:* The bubonic plague killed hundreds of thousands of Europeans.

## THE CORE LESSON 35 MIN

## Introduce "Merry Monarch and Brother"

Ask students to recall the public policies of Cromwell's Puritan government. (Possible answers: strict keeping of the Sabbath; harsh punishments for swearing, gambling, and drinking) Remind students that even though Cromwell did not strictly enforce these laws, people were still largely expected to obey them. Tell students that in this chapter they will read about what happened in England when people became tired of these strict laws.

Call their attention to the Big Question: Why did many people not want James II to be king? Encourage students to look for how the old religious conflict in England continued following Oliver Cromwell's death.

## Guided Reading Supports for "Merry Monarch and Brother" 30 MIN

When you or a student reads aloud, **always** prompt students to follow along. By following along, students may acquire a greater understanding of the content. Remember to provide discussion opportunities.

#### **5** MIN

#### "The Fugitive King," Pages 38-40









#### Scaffold understanding as follows:

Read the title "The Fugitive King" aloud, and explain the meaning of the word *fugitive*. Then ask student volunteers to read aloud "The Fugitive King" on pages 38–40.

**SUPPORT**—The text describes Charles II as "a tall young man two yards high, with hair deep brown to black." Have students examine the portrait of Charles II on page 39. Does it match the description? (*No. In the portrait, he has white hair instead of dark hair.*) Explain that during this time period, it was the fashion for men to wear white, or powdered, wigs. Therefore, Charles II is likely wearing a wig in his portrait. If you look at his eyebrows, you can see they are dark, as his natural hair was.

SUPPORT—Display the World Map (AP 1.2) and have students locate France. Tell students that by this time France was the most powerful Catholic country in Europe. Remind students that Charles I had married a French princess. That is why Charles II fled there.

#### After students read the text, ask the following question:

#### LITERAL—Why did Charles II become a fugitive?

» With the Scots, he fought against Cromwell and his government.

#### "The End of 'Sword Rule'" Page 40



Scaffold understanding as follows:

Invite a volunteer to read aloud the section "The End of 'Sword Rule."

#### After the volunteer reads the text, ask the following questions:

# **LITERAL**—Why did the English people call Cromwell's government "sword rule"?

» Cromwell's army practically controlled the government.

#### LITERAL—Why did Parliament invite Charles II back to rule England as king?

» Cromwell's successor, his son Richard, was not a strong leader, and many English people wanted to return to a government of a king and Parliament.

#### "The Merry Monarch," Pages 40-42





Purtain had tried to outlaw during the rule of Commell, He likel to gamble and to go to horse races. He also enoying datamenting the theater. Under Charles II, for the first time in England women coulappear on the stage as actors. Before that, men and boys played all the women's parts. Charles was known as fun-loving, but many considered him larg, tool

The nation had a king again, but there was no doubt about h the king had arrived. Pariament had invited the king back, an Its power when Charles arrived. Page 42

#### Scaffold understanding as follows:

**SUPPORT**—Point out the word *merry* in the section title. Explain that *merry* can mean happy, as in "Merry Christmas," but it can also mean lively, or "full of life." Encourage students to look for ways that Charles II was "full of life."

#### Read aloud "The Merry Monarch" on pages 40–42.

**CORE VOCABULARY**—Review the words *Restoration, compromise*, and *disband* and their meanings as they are encountered. Discuss with students what system of government was "restored" in the Restoration.

#### After you read the text, ask the following questions:

**LITERAL**—How did English people greet the return of Charles II in the Restoration?

» Many considered Charles a hero and had high hopes for a stable government during his reign.

#### EVALUATIVE—Why did people call Charles II the "Merry Monarch"?

» He was considered a fun-loving king and liked gambling, horse racing, and the theater.

#### "Parliament Has the Upper Hand," Pages 42–43



#### Scaffold understanding as follows:

Invite volunteers to read aloud "Parliament Has the Upper Hand" on pages 42–43.

**CORE VOCABULARY**—Review with students the meaning of the word *convert* as it is encountered.

**Note:** Students may recall the word *convert* from the previous unit about the Reformation.

#### After volunteers read the text, ask the following questions:

**LITERAL**—Did Parliament give up its power when Charles II was restored to the throne?

» No, Parliament did not give up all of its power.

# **LITERAL**—During the Restoration and the reign of Charles II, did Parliament tolerate other religions?

» No. Parliament at that time was suspicious of Puritans and Catholics.

#### LITERAL—What groups were considered Dissenters?

» Puritans, Quakers, and other Protestants who were not members of the Church of England were considered Dissenters.

#### "Plague, Fire, and Trouble," Pages 43-44



#### Scaffold understanding as follows:

Ask students to read "Plague, Fire, and Trouble" on pages 43–44 to themselves or with a partner, encouraging them to refer to the vocabulary box for the term *bubonic plague* if needed.

**Note:** Students in Core Knowledge schools might recall the plague from their study of Medieval Europe in Grade 4.

# **LITERAL**—What two catastrophic events happened during the reign of Charles II?

» An outbreak of bubonic plague and the great London fire occurred. The plague killed hundreds of thousands of people, and the London fire left thousands homeless.

#### LITERAL—What additional problem did Charles II face?

» He and his wife, the queen, had no children.

**SUPPORT**—Display the Tudor and Stuart Family Tree (AP 1.1), and have students locate Charles II and James II. Explain that usually, when a king dies, the throne passes to one of his children. In this case, the throne passed to the king's brother. Why? (*Charles II had no children. His brother James was his closest surviving relative.*)

#### "James II," Page 45

#### James II

In 1685, Otarie II ded and James became King James I. Although James and Charles Nabe naised in the Univer's fingliand, their mother, Heinerta, had influenced them, Charles II converted to Catholicism on the identical James Converted to Catholicism on the identical Science Strategies (Strategies Science) (Strategi

Page 45

#### Scaffold understanding as follows:

Invite volunteers to take turns reading aloud the section "James II" on page 45.

#### After volunteers read the text, ask the following questions:

**LITERAL**—Why were people in England concerned about having James II on the throne?

» James II was Catholic, and Protestants feared he would persecute them. Their fears grew when his Catholic wife became pregnant.

# **EVALUATIVE**—Which previous Catholic English ruler do you think may have contributed to the English people's fear about a Catholic ruler?

» Students might name Mary Tudor, who earned the nickname "Bloody Mary" for her persecution of Protestants.

# Activity Page



#### ENGLAND IN THE GOLDEN AGE

#### LITERAL—Who were the Immortal Seven?

» They were seven important leaders in Parliament.

## Timeline

- Show students the two Chapter 5 Timeline Image Cards. Read and discuss the captions, making particular note of any dates.
- Review and discuss the Big Question: "Why did many people not want James II to be king?"
- Post the two Timeline Image Cards in the 1600s section; refer to the illustration in the Unit 6 Introduction for guidance on the placement of each image card to the Timeline.

## CHECK FOR UNDERSTANDING 10 MIN

#### Ask students to:

- Write a short answer to the Big Question: "Why did many people not want James II to be king?"
  - » Key points students should cite include: James II had converted to Catholicism; after his first wife died (she was a Protestant, as were her children), he married an Italian Catholic princess. When she became pregnant, there was great concern over a line of Catholic monarchs being established.
- Choose one of the Core Vocabulary words (*fugitive, Restoration, compromise, disband, convert,* or *bubonic plague*), and write a sentence using the word.

To wrap up the lesson, ask several students to share their responses.

## **Additional Activities**

Domain Vocabulary: Chapters 4–5 (RI.5.4, L.5.6)

**30** MIN



AP 5.1

**Materials Needed:** Sufficient copies of the Domain Vocabulary: Chapters 4–5 (AP 5.1)

Distribute AP 5.1, Domain Vocabulary: Chapters 4–5, and direct students to match the definitions to the vocabulary terms they have learned in their reading of *England in the Golden Age*. Have them place the words in the correct crossword puzzle boxes.

This activity may be assigned for homework.

# **CHAPTER 6**

# The Glorious Revolution

The Big Question: Why was a foreign ruler invited to invade England?

## **Primary Focus Objectives**

- Explain why Parliament invited William of Orange to England. (RI.5.2)
- ✓ Describe the Glorious Revolution. (RI.5.2)
- ✓ Summarize the key points of the English Bill of Rights. (RI.5.2)
- ✓ Understand the meaning of the following domain-specific vocabulary: *English Channel, heir, bail,* and *petition.* (**RI.5.4**)

## **What Teachers Need to Know**

For background information, download the CKHG Online Resource "About the Bill of Rights":

www.coreknowledge.org/ckhg-online-resources

## **Materials Needed**

Activity Pages

AP 1.1 AP 1.2

- Display and individual student copies of World Map (AP 1.2)
- Display and individual student copies of Tudor and Stuart Family Tree (AP 1.1)

**Core Vocabulary** (Student Reader page numbers listed below)

**English Channel, n.** a body of water between southern England and northern France that connects the North Sea and the Atlantic Ocean (48)

*Example:* The English Channel separates England from the mainland of Europe.

**heir, n.** a person who will legally receive the property of someone who dies; the person who will become king or queen after the current king or queen dies or steps down (**50**)

*Example:* Elizabeth I was recognized as heir to the throne many years after her father, Henry VIII, died. *Variation:* heirs

#### bail, n. money posted to free a prisoner until his or her trial begins (52)

*Example:* In the English Bill of Rights, high bails are prohibited.

# **petition**, **v.** to ask a person, group, or organization for something, usually in writing (52)

*Example:* The English Bill of Rights gives all English people the right to petition the king. *Variation:* petitions

### THE CORE LESSON 35 MIN

### Introduce "The Glorious Revolution"

**5** MIN

Ask students to recall what happened when important members of the English Parliament decided that they were unhappy with Charles I. (A civil war broke out that resulted in the execution of the king.) Remind students of the public reaction to the execution of King Charles I and the aftermath that involved Puritan rule and the New Model Army practically running the government.

As students read in the previous chapter, Parliament was once again unhappy with a king: James II. Tell students that a clue to how Parliament handled the situation is in the Big Question: Why was a foreign ruler invited to invade England? Encourage students to look for the answer to this question as they read.

## Guided Reading Supports for "The Glorious Revolution"

**30** MIN

When you or a student reads aloud, **always** prompt students to follow along. By following along, students may acquire a greater understanding of the content. Remember to provide discussion opportunities.

#### "William and Mary," Pages 46-47

#### Scaffold understanding as follows:

#### Read aloud "William and Mary" on page 46.

Activity Page



**SUPPORT**—Display the Tudor and Stuart Family Tree (AP 1.1), and have students find Mary, the older daughter of James II by his first wife. Remind students that James II had Protestant children by his first wife and Mary was one of these children.





#### After you read the text, ask the following questions:

#### LITERAL—Who did Parliament invite to invade England?

» William of Orange

# **INFERENTIAL**—Why do you think the Immortal Seven chose William of Orange to invite to England?

» Parliament, including the Immortal Seven, were Protestant, and William of Orange was a Protestant hero in Europe. He was also married to the daughter of the English king, James II.

#### "William's Motives," Pages 48-49

Scaffold understanding as follows:





on pages 48-49.

**CORE VOCABULARY**—Review with students the meaning of the term *English Channel*. Use the World Map (AP 1.2) to point out the location of the English Channel.

SUPPORT—Display the World Map (AP 1.2). Point out the location of Holland on the inset map. Explain that Holland is now called The Netherlands. It will be referred to as Holland throughout this unit because that's what it was called at the time of the Glorious Revolution. Have students trace the route William of Orange probably took sailing to England.

#### After volunteers read the text, ask the following questions:

Ask volunteers to read aloud the section "William's Motives"

#### LITERAL—What were two concerns William had about going to England?

» He thought France would invade Holland in his absence, and he was concerned that England's Catholic King, James II, was an ally of Catholic France.

LITERAL—What did King James II do when William landed in England?

» He and his wife fled to France.

# **INFERENTIAL**—Do you think the outcome of William landing in England was part of the original plan of the Immortal Seven?

» No, the text says the Immortal Seven had wanted to scare James II into giving up the Catholic religion and grant Parliament more power. They did not think James II would flee.

#### "A King and a Queen," Pages 49-50



od followed bit wife and child William led his troops into London without fighting a single battle. weynow as capte userplicat. When the Immortal Seven Invited William to England, they were hoping only to scare James II. They vanted Imm to give up the Catholic religion and give more power o Parliament. They were not expecting that he would file the ourtry!

Now there was real confusion. William was not in line to take the English throne. His wife, Mary, was the daughter of King James II. Yet William was not willing to rule simply as the companion of

Page 49

#### Scaffold understanding as follows:

**CORE VOCABULARY**—Preview the meaning of the word *heir*. Point out that because Mary was the daughter of the English king, she, not her husband, was the heir to the throne.

**NOTE:** Students in Core Knowledge schools may recall the word *heir* from their study of Medieval Europe in Grade 4.

#### Have students read "A King and a Queen" on pages 49–50 to themselves.

# After the students have finished reading the text, ask the following questions:

LITERAL—How did Parliament solve the problem of succession to the throne?

» They offered the crown to William and Mary together.

# **EVALUATIVE**—Do you think in the 1600s it was unusual for a king and queen to rule together as equals?

» Possible response: Yes, it was. Even though previous monarchs had been married, they had ruled alone—not with their spouses.

#### "An Unusual Coronation," Pages 50-51

Many English leaders considered it	Vocabulary
unacceptable that the throne should pass	heir, n. a person
over Mary, the heir to the throne by birth,	who will legally
to a more distant relative. They could	receive the property
think of only one solution. In February	of someone who dies: the person
1689, Parliament decided that James II had	who will become
abandoned the throne when he left England	king or queen after the current king or
for France. Therefore, Parliament declared	queen dies or steps
that the throne was vacant. Then Parliament	L
offered the crown to William and Mary. William	n would be King
William III and Mary would be Queen Mary II.	The king and queen
would rule together as equals.	
An Unusual Coronation	
Like many monarchs before them, William an	d Mary had a grand
coronation. Never before, however, had two	people received
crowns at once. And what crowns they receiv	ed! It is said that
2,725 diamonds, 71 rubies, 59 sapphires, 40 e	meralds, and 1,591
large pearls decorated two gold crowns. The	crowns were so
heavy that both William and Mary looked tire	d from the effort of
wearing them before the coronation ceremon	ny was over.
There was another way in which the coronati	on was unusual.
Previous rulers had promised to uphold the la	aws of their ancestors
when they were crowned. William and Mary,	however, promised
to uphold the laws of Parliament. They also a	greed to uphold the
Protestant religion.	

#### Scaffold understanding as follows:

#### Invite volunteers to read aloud "An Unusual Coronation" on pages 50–51.

#### After volunteers read the text, ask the following questions:

**LITERAL**—What laws and religion did William and Mary promise to uphold at their coronation?

» They promised to uphold the laws of Parliament, not the laws of their ancestors. They also promised to uphold the Protestant religion.

The transfer of power from James I to William and Mary became lossen as the "Gotose Revolution" or the "Biodees Revolution" in wears imported into power dimensional discontinue to use an imported into power dimensional discontinue lasses of Parlament choices and the based on what they hought was been for the country. The numer thermatic segrets to upolito the laws made by Parlament, nor the laws made by periods laws and exerces. And the tophylog set of al. and they did not like without resorting to execution. **The EIII of Tights**:

#### The Bill of Rights

In 1689, Parliament passed one of the most important acts in the history of England: the English Bill of Rights.

The English Bill of Rights is one of the foundations of the English government. It puts limits on the power of the monarch and gives important powers to Parliament. Since 1689, Parliament has met every vear.

The part of the United States Constitution that we call the Bill of highs was withen about a hundred years after the English Bill (Flights: Na American Bill of Rights is very different from the nights Bill of Rights, however, The American Bill of Rights lists and notes: the nights of individual citzens: The English Bill of Rights tates some basis: rights of Paraliament in relation to the monarchy. Jainament at that time consisted mostly of weakhly landownees.

Page 51

# **LITERAL**—What was the transfer of power from James II to William and Mary called?

» It was called the Glorious Revolution or the Bloodless Revolution.

# **LITERAL**—How was the Glorious Revolution important to the development of democracy in England?

» It was very important because the rulers agreed to uphold Parliament's laws, not laws made by previous royalty. It also showed that rulers could be removed from power without war or execution.

#### "The Bill of Rights," Pages 51-53





## Timeline

Scaffold understanding as follows:

Read aloud the section "The Bill of Rights" on pages 51–53, stopping at the box "Important Points of the English Bill of Rights" on page 52.

**CORE VOCABULARY**—Review the meaning of the words *bail* and *petition*.

**NOTE:** Students in Core Knowledge schools may recall the word *petition* from their Grade 4 study of the American Revolution.

#### Then have students read the "Important Points of the English Bill of Rights" to themselves or with a partner. After students read the text, ask the following questions:

#### LITERAL—What does the English Bill of Rights do?

» It limits the power of the monarch and gives important powers to Parliament.

# **LITERAL**—What does the English Bill of Rights state about a ruler and laws made by Parliament?

» It states that a ruler cannot "set aside" or ignore laws made by Parliament.

- Show students the two Chapter 6 Timeline Image Cards. Read and discuss the captions, making particular note of any dates.
- Review and discuss the Big Question: "Why was a foreign ruler invited to invade England?
- Post the images of William and Mary and William and Mary with the Bill of Rights to the Timeline in the 1600s section; refer to the illustration in the Unit 6 Introduction for guidance on the placement of each image card to the Timeline.

## CHECK FOR UNDERSTANDING 10 MIN

#### Ask students to:

- Write a short answer to the Big Question: "Why was a foreign ruler invited to invade England?
  - » Key points students should cite include: James II's inability to work with Parliament; James II's Catholicism and the birth of his son by his Catholic second wife; the fear of his reestablishing a line of Catholic monarchs.
- Choose one of the Core Vocabulary terms (*English Channel, heir, bail,* or *petition*), and write a sentence using the word.

To wrap up the lesson, ask several students to share their responses.

## **Additional Activities**

#### Match the Monarchs (RI.5.2)

**30** MIN

#### Activity Page



Materials Needed: Sufficient copies of Match the Monarchs (AP 6.1)

This activity can be done in class, followed by a class discussion, or assigned as homework. Students can complete the activity individually or work in pairs. If the activity is done in class, review with the class and correct any misinformation the students might have regarding the monarchs named in the activity.

## UNIT 5

# **Teacher Resources**

Unit Assessment: England in the Golden Age59				
Performance Task: England in the Golden Age 63				
Performance Task Scoring Rubric	64			
• Performance Task Activity: England in the Golden Age	65			
• England in the Golden Age Performance Task Notes Table	66			
Activity Pages				
Tudor and Stuart Family Tree (AP 1.1)	67			
• World Map (AP 1.2)	68			
Domain Vocabulary: Chapters 1–3 (AP 3.1)	69			
Domain Vocabulary: Chapters 4–5 (AP 5.1)	70			
Match the Monarchs (AP 6.1)	72			
Answer Key: England in the Golden Age 73				

# The following fiction and nonfiction excerpts and related activity page can be found and downloaded at:

#### www.coreknowledge.org/ckhg-online-resources

#### **Fiction Excerpts**

- From A Midsummer Night's Dream (FE 1)
- The Language of Shakespeare (AP 1.3)

#### **Nonfiction Excerpt**

• "A Biography of William Shakespeare" (NFE 1)

## Unit Assessment: England in the Golden Age

#### A. Circle the letter of the best answer.

- 1. Elizabeth I was the daughter of
  - a) Charles I.
  - b) Henry VIII.
  - c) Charles II.
  - d) James I.
- 2. Which statement describes Elizabeth I's religious policies?
  - a) She persecuted Catholics.
  - **b)** She persecuted Protestants.
  - c) She combined Catholic and Protestant practices in the Church of England.
  - **d)** She tolerated Catholics and Protestants in England but punished Catholics in Ireland.
- 3. Elizabeth I's travels were
  - a) banquets at which she moved from one table to another.
  - **b**) journeys of her court from one aristocrat's castle to another.
  - c) reports that she delivered to her subjects once a year.
  - d) charts on which she kept track of her increasing wealth.
- 4. Which of the following was not accomplished by Sir Francis Drake?
  - **a)** attacked Spanish ships to steal treasure
  - **b)** sailed around the world
  - c) led a surprise attack that destroyed dozens of ships in a Spanish harbor
  - d) began the first successful English colony in North America
- 5. Who explored North America?
  - **a)** the English navy
  - **b)** Walter Raleigh
  - c) James I
  - d) Charles I
- 6. Who was the winner in the battle of the Spanish Armada?
  - a) England
  - **b)** Spain
  - c) France
  - d) Holland

- 7. Why was England's defeat of the Spanish Armada a surprise?
  - a) The English ships were smaller but quicker than the Spanish ships.
  - **b)** English sea captains were more familiar with currents in the English Channel than Spanish captains were.
  - c) English sea captains used fire ships to attack the Spanish fleet.
  - d) Spain was the greatest sea power in the world at the time.
- 8. Which event triggered the English Civil War?
  - a) the king's order that Scottish Presbyterians use a new prayer book
  - b) the flight of Charles II to France
  - c) the creation of a Protestant colony in Northern Ireland
  - d) the death of Elizabeth I
- 9. What names were given to the sides in the English Civil War?
  - a) Scots and Royalists
  - b) Roundheads and Cavaliers
  - c) Nobles and Gentry
  - d) the New Model Army and the Merry Olde Forces
- 10. Oliver Cromwell was a
  - a) member of Parliament.
  - b) Catholic.
  - c) priest.
  - d) nobleman.
- 11. Which of the following happened after the English Civil War ended?
  - a) Religious tensions in England disappeared.
  - **b)** Oliver Cromwell was driven out.
  - c) Charles I was executed.
  - d) The king of Scotland became king of England.
- **12.** Oliver Cromwell
  - a) became king.
  - **b)** became Catholic.
  - c) was named Lord Protector.
  - d) was accused of treason.
- 13. The period of English history that began in 1660, when Charles II became king, is known as the
  - a) Civil War.
  - **b)** Glorious Revolution.
  - c) Armada.
  - d) Restoration.

- 14. Many people in England were worried about James II because he
  - a) was Catholic.
  - **b)** was Puritan.
  - c) came from France.
  - d) had no children.
- 15. William of Orange came to England from
  - a) Spain.
  - **b**) France.
  - c) Holland.
  - d) Ireland.
- 16. The Glorious Revolution got that name because it
  - a) involved no bloodshed.
  - **b)** brought great wealth to England.
  - c) restored a king to the throne.
  - **d)** united England, Scotland, and Holland.
- 17. William and Mary were chosen to rule by
  - a) birth.
  - **b)** the Immortal Seven.
  - c) James II.
  - d) the voters.
- 18. Which of the following describes the English Bill of Rights?
  - **a)** It limits the power of the monarch.
  - **b)** It limits the power of Parliament.
  - c) It brought religious freedom to England.
  - **d)** It guaranteed that all people were equal.

### B. Match each term to its definition.

Terms		De	Definitions			
19	persecute	a)	the belief that kings and queens have a God-given right to rule and that rebellion against them is a sin			
20	English Parliament	b)	to treat people cruelly or unfairly			
21	"divine right of kings"	c)	a person who believed that the Church of England needed to be "purified"			
22	civil war	d)	a war between people who live in the same country			
23	Puritan	e)	the original law-making branch of the English government that is made up of the House of Lords and the House of Commons			
24	monarchy	f)	a government in which people elect representatives to rule for them			
25	republic	g)	a government led by a king or queen			

**Teacher Directions:** Most of the major political events in England during the 1500s and 1600s were concerned with religious conflicts.

Ask students to write a brief essay that supports the idea that the events during this period were mainly conflicts among religious groups and their attempts to control the government of England. Encourage students to use their Student Reader to take notes and organize their thoughts on the Notes Table provided.

A sample table, completed with possible notes, is provided below to serve as a reference for teachers, should some prompting or scaffolding be needed to help students get started. Individual students are not expected to provide a comparable finished table. Their goal is to provide three to five specific examples of the influence of religious conflicts that shaped English history to use as the basis of their essay.

Торіс	Evidence supporting the claim that religious conflict influenced events in England in the 1500s and 1600s
Henry VIII established the Church of England.	Henry's action started a conflict in England that pitted Christian religious groups (Catholics, Protestants, Puritans, and even Dissenters) against each other as they worked and sometimes fought to control the government.
Various Catholic rulers tried to reestablish a Catholic line of rulers.	Queen Mary, known as "Bloody Mary," tried to reestablish Catholicism and persecuted Protestants, Puritans, and Dissenters. Later Charles I and James II believed they were chosen to rule by God. Both married Catholic wives, which concerned Protestants, who thought they were trying to establish Catholic lineage to the throne.
The Reign of Elizabeth I	<ul> <li>Resolving conflicts between Catholics and Protestants was a major issue for Elizabeth during her reign.</li> <li>She reestablished the Church of England and included parts of both Catholic and Protestant church practices.</li> <li>Elizabeth did not persecute Catholics, Puritans, or Dissenters.</li> <li>Catholic Spain attempted to invade Protestant England, but the English navy defeated the Spanish Armada.</li> </ul>
Puritan Rule	Cromwell ruled England and forced Puritan laws on the entire population. He persecuted Catholics.
The Glorious Revolution	William and Mary were chosen by members of Parliament because they were Protestant.

## **Performance Task Scoring Rubric**

**Note:** Students should be evaluated on the basis of their essays using the rubric.

Students should not be evaluated on the completion of the Notes Table, which is intended to be a support for students as they first think about their written responses.

Above Average	Response is accurate, detailed, and persuasive. The references clearly show what role religion played in the events in England in the 1500s and 1600s. The writing is clearly articulated and focused, and demonstrates strong understanding of the subjects discussed; a few minor errors may be present.
Average	Response is mostly accurate and somewhat detailed. The references show how religion played a role in the events in England in the 1500s and 1600s. The writing is focused and demonstrates control of conventions; some minor errors may be present.
Adequate	Response is mostly accurate but lacks detail. The essay helps show how religion played a role in the events in England in the 1500s and 1600s but references few details from the text. The writing may exhibit issues with organization, focus, and/or control of standard English grammar.
Inadequate	Response is incomplete and demonstrates a minimal understanding of the content in the unit. The student demonstrates incomplete or inaccurate background knowledge of historical events. The writing may exhibit major issues with organization, focus, and/or control of standard English grammar.

## Performance Task Activity: England in the Golden Age

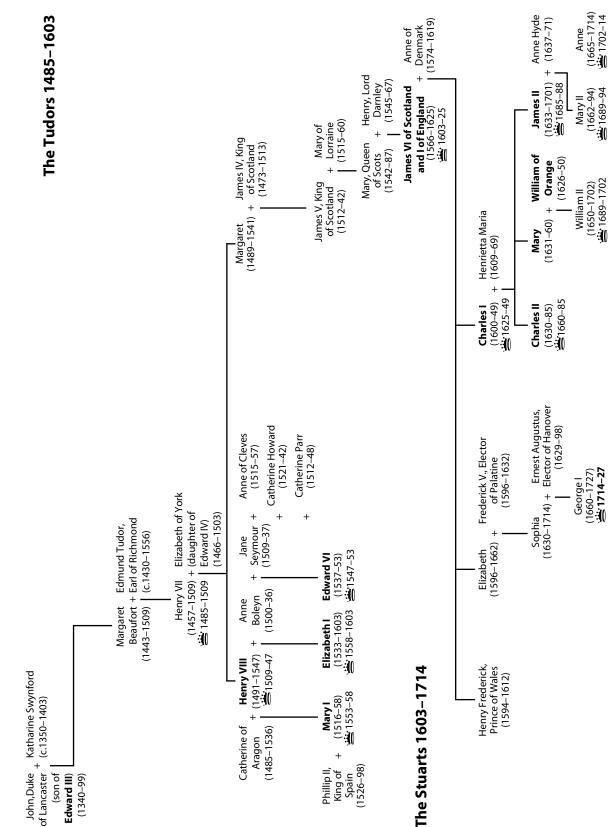
Consider the rulers and events during the 1500–1600s in English history. How were events during this period mainly conflicts among religious groups and their attempts to control the government of England? Give specific examples.

Use the table on the next page to take notes and organize your thoughts. You may refer to the chapters in *England in the Golden Age*.

## England in the Golden Age Performance Task Notes Table

Use the table below to help organize your thoughts as you refer to England in the 1500s and 1600s. You do not need to complete the entire table to write your essay, but you should try to have three to five specific examples of religious conflict in England during the 1500s and 1600s.

Торіс	Evidence supporting the claim that religious conflict influenced events in England in the 1500s and 1600s
Henry VIII established the Church of England.	
Various Catholic rulers tried to reestablish a Catholic line of rulers.	
The Reign of Elizabeth I	
Puritan Rule	
The Glorious Revolution	

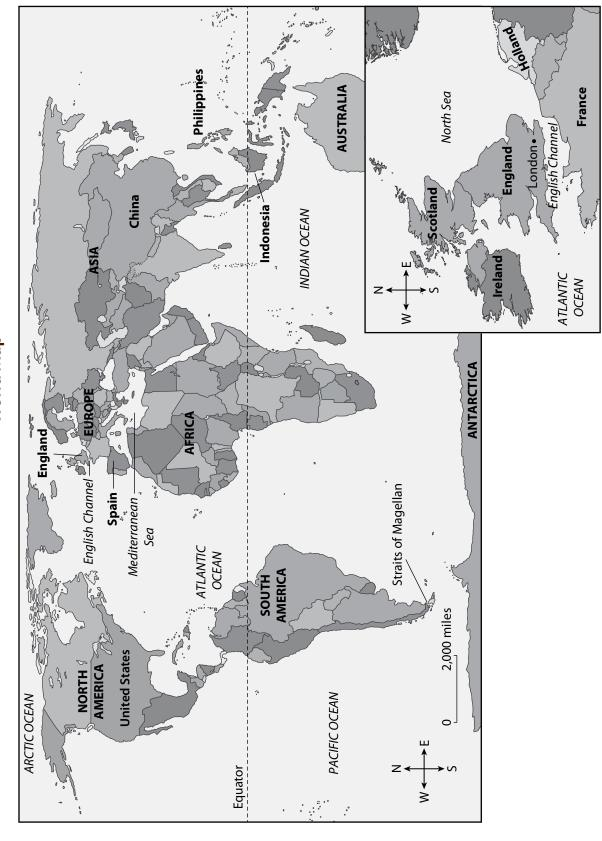












Name .

Name \_\_\_\_\_

### Activity Page 3.1

Domain Vocabulary: Chapters 1–3

### For each term, write the letter of the definition.

Terms	Def	Definitions				
1 dub	<b>a)</b> 1	to treat people cruelly or unfairly				
<b>2.</b> annul		to officially state that a marriage never existed under the law				
<b>3.</b> English Pa	rliament <b>c)</b> i	imprisonment or protective care				
<b>4.</b> ritual	<b>d)</b> 1	to officially make someone a knight				
5 persecute		an act or series of actions done in the same way in a certain situation, usually in a religious ceremony				
<b>6.</b> galleon	(	the original law-making branch of the English government that is made up of the House of Lords and the House of Commons				
7 alliance	-	a person of the upper or noble class whose status is usually inherited				
<b>8.</b> custody	<b>h)</b> a	a large sailing ship used as a warship or for trade				
<b>9.</b> "divine rig	-	an agreement between nations in which they work together				
<b>10.</b> civil war	j) a	a war between people who live in the same country				
<b>11.</b> aristocrat	<b>k)</b> 1	the ceremony or act of crowning a ruler				
12 coronation		the belief that kings and queens have a God-given right to rule and that rebellion against them is a sin.				

Use with Chapter 3

69

### Activity Page 5.1

### Domain Vocabulary: Chapters 4–5

# Use the items in the word bank to complete the crossword puzzle. Do not include spaces between words in puzzle boxes for answers that have more than one word.


	bubonic plagu	ue com	compromise		rt	dictator	disk	and
	dissolve	fugitive	gentry	monarc	hy	public poli	су	rank
	republic	Restoration	treaso	n				
	Across					Down		
2.	to end a group or organization; dissolve <b>1</b> .				1.	when each side in a dispute gives up some of its demands to reach an agreement a deadly disease spread by fleas on infected		
4.	a ruler who has total control over the country <b>3.</b>				-			
-					3.	a deadly disease rodents	d by fleas on infected	
5.	to end something, such as an organization <b>6.</b>					a government led by a king or queen		
8.	people who own land and have high social standing but no titles of nobility				7.	a position in a group or organization		
11.	laws or rules, both written and unwritten, that govern society			٦,	9.	the historical period during which the monarchy was reestablished		
12.	the crime of being disloyal to one's own country				10.	a government in which people elect representatives to rule for them		
13.	a person who capture	oruns away or l	hides to avoi	d				
14.	to change from another	m one belief o	r religion to					

**Use with Chapter 5** 

### Activity Page 5.1 Continued

### Use with Chapter 5

Domain Vocabulary: Chapters 4–5



### Date \_\_\_\_\_

### Activity Page 6.1


### Use with Chapter 6

### Match the Monarchs

The words and phrases in the box are related to some of the English monarchs you have studied in this unit. Some terms refer to only one monarch, and some refer to more than one, so you may use some words more than once.

### Write each term in the correct squares below.

Bill of Rights	Bill of Rights Immortal Seven		Catholic king	Cavaliers
brother of Charles	ll Holland	Sir Francis Drake	fire of Lond	on
Glorious Revolutio	n Roundheads	Lord Protect	or Spanish	Armada
Shakespeare Merry Monarch		civil war e	xecuted Pro	otestant wind
"sword rule"				



### **Unit Assessment**

- A. 1. b 2. c 3. b 4. d 5. b 6. a 7. d 8. a 9. b 10. a 11. c 12. c 13. d 14. a 15. c 16. a 17. b 18. a
- B. 19. b 20. e 21. a 22. d 23. c 24. g 25. f

### **Activity Pages**

### The Language of Shakespeare (AP 1.3) (used with FE 1)

- **1.** Thou hast sung verses of feigning love, with feigning voice, at her window by moonlight.
- 2. Her house is removed seven leagues from Athens.
- **3.** I will meet with thee, truly, tomorrow in that same place thou hast appointed me.
- 4. My Lysander and myself shall meet in the wood, where you and I were often wont to lie upon faint primrose beds, emptying our bosoms of their sweet counsel.
- **5.** When thou dost wake, take what thou see'st for thy true love.
- **6.** Tell me how it came that I was found tonight sleeping here, on the ground with these mortals.

### Domain Vocabulary: Chapters 1–3 (AP 3.1) (page 69)

- **1.** d **7.** i
- **2.** b **8.** c
- 3. f 9. |
- **4.** e **10.** j
- -
- **5.** a **11.** g
- **6.** h **12.** k

### Domain Vocabulary: Chapters 4–5 (AP 5.1) (pages 70–71)

# Across:Down:2. disband1. compromise4. dictator3. bubonic plague5. dissolve6. monarchy8. gentry7. rank11. public policy9. Restoration12. treason10. republic13. fugitive

- 13. rugitive
- 14. convert

### Match the Monarchs (AP 6.1) (page 72)

**Elizabeth I:** Spanish Armada, Sir Francis Drake, Shakespeare

Charles I: civil war, executed, Cavaliers

**Oliver Cromwell:** civil war, Lord Protector, "sword rule," Roundheads

**Charles II:** Restoration, fire of London, Merry Monarch, Catholic king, civil war

James II: Catholic king, Glorious Revolution, brother of Charles II

**William and Mary:** Protestant wind, Glorious Revolution, Bill of Rights, Holland, Immortal Seven



## **CKHG**<sup>™</sup> Core Knowledge HISTORY AND GEOGRAPHY<sup>™</sup>

### Series Editor-in-Chief

E. D. Hirsch, Jr.

### **Subject Matter Expert**

John Joseph Butt, PhD, Department of History, James Madison University

### **Illustration and Photo Credits**

A Cavalier with a Grey Horse (oil on panel), Calraet, Abraham van (1642–1722) / Apsley House, The Wellington Museum, London, UK / Bridgeman Images: Cover B, 9f, 38

A Spanish Treasure Ship Plundered by Francis Drake (c.1540–96) in the Pacific (engraving) (later colouration), Dutch School, (16th century) / Private Collection / Bridgeman Images: 29

akg-images/SuperStock: 8a

Arrival of Queen Elizabeth I at Nonsuch Palace, 1598 (hand coloured copper engraving) (detail), Hoefnagel, Joris (1542–1600) / Private Collection / Bridgeman Images: 21

Art Archive, The/SuperStock: 8b

Bryan Beus: 9d

Charles I of England (1600–49) and Queen Henrietta Maria (1609–69) (oil on canvas), Dyck, Anthony van (1599–1641) / Palazzo Pitti, Florence, Italy / Bridgeman Images: 9e, 37

Charles II dancing at a ball at court, 1660 (oil on canvas), Janssens, Hieronymus (1624–93) / Royal Collection Trust © Her Majesty Queen Elizabeth II, 2016 / Bridgeman Images: 9k, 49

Cromwell and his Ironsides, illustration from'A History of England'by C.R.L. Fletcher and Rudyard Kipling, 1911 (colour litho), Ford, Henry Justice (1860–1941) / Private Collection / The Stapleton Collection / Bridgeman Images: 9h, 42

Daniel Hughes: 9a

Mary II (oil on canvas), Wissing, Willem (1656–87) (after) / Scottish National Portrait Gallery, Edinburgh, Scotland / Bridgeman Images: 9n, 54

Pantheon/Superstock: 20

Portrait of James VI, 1595 (oil on canvas), Vanson, Adrian (fl.1580–1601) (attr. to) / Private Collection / Photo © Philip Mould Ltd, London / Bridgeman Images: 9c, 36

Portrait of Mary I or Mary Tudor (1516–58), daughter of Henry VIII, at the Age of 28, 1544 (panel), Master John (fl.1544) / National Portrait Gallery, London, UK / Bridgeman Images: 20

Portrait of Oliver Cromwell (1599–1658) 1649 (oil on canvas), Walker, Robert (1607–60) / Leeds Museums and Galleries (Leeds Art Gallery) U.K. / Bridgeman Images: Cover C, 9j, 42

Portrait of William Shakespeare (1564–1616) c.1610 (oil on canvas), Taylor, John (d.1651) (attr. to) / National Portrait Gallery, London, UK / Bridgeman Images: 8d

Presentation of the Bill of Rights to William III (1650–1702) of Orange and Mary II (1662–94) (engraving), English School / British Museum, London, UK / Bridgeman Images: 90, 56

Prince Charles Edward Stewart, 1732 (oil on canvas), David, Antonio (1698–1750) / Scottish National Portrait Gallery, Edinburgh, Scotland / Bridgeman Images: 48

Puritan, Roundhead (oil on canvas), Pettie, John (1839–93) / Sheffield Galleries and Museums Trust, UK / Photo © Museums Sheffield / Bridgeman Images: 9g, 38 Queen Elizabeth I, c.1600 (oil on panel), English School, (16th century) / National Portrait Gallery, London, UK / Bridgeman Images: Cover A, i, iii, 8c, 20

Shari Darley Griffiths: 37

Stock Montage/Superstock: Cover D, 30

The Armada being destroyed by English fire ships, McConnell, James Edwin (1903–95) / Private Collection / © Look and Learn / Bridgeman Images: 9b, 31

The Great Fire of London, 1666 (print) (see also 53641), Verschuier, Lieve (1630–86) (after) / Private Collection / Bridgeman Images: 9I, 50

The Restoration of Charles II (1630–85) at Whitehall on 29 May 1660, c.1660 (oil on canvas), Fuller, Isaac (1606–72) / Private Collection / Bridgeman Images: 49

Tower of London Seen from the River Thames, from 'A Book of the Prospects of the Remarkable Places in and about the City of London', c.1700 (engraving), English School, (18th century) / O'Shea Gallery, London, UK / Bridgeman Images: 21

Travel Pix Collection/Jon Arnold Images/Superstock: 19

Trial of Charles I, English School, (19th century) / Private Collection /  $\mbox{$\bigcirc$}$  Look and Learn / Bridgeman Images: 9i, 43

William III of Great Britain and Ireland (oil on canvas), Kneller, Godfrey (1646–1723) (attr. to) / Scottish National Portrait Gallery, Edinburgh, Scotland / Bridgeman Images: 9m, 54

William III, Prince of Orange, Arriving at Brixham, c. 1688–99 (oil on canvas), Dutch School, (17th century) / Royal Collection Trust © Her Majesty Queen Elizabeth II, 2016 / Bridgeman Images: 55

Within this publication, the Core Knowledge Foundation has provided hyperlinks to independently owned and operated sites whose content we have determined to be of possible interest to you. At the time of publication, all links were valid and operational and the content accessed by the links provided additional information that supported the Core Knowledge curricular content and/or lessons. Please note that we do not monitor the links or the content on such sites on an ongoing basis and both may be constantly changing. We have no control over the links, the content or the policies, information-gathering or otherwise, of such linked sites.

By accessing these third-party sites and the content provided therein, you acknowledge and agree that the Core Knowledge Foundation makes no claims, promises, or guarantees about the accuracy, completeness, or adequacy of the content of such third-party websites, and expressly disclaims liability for errors and omissions in the either the links themselves, or the contents of such sites.

If you experience any difficulties when attempting to access one of the linked resources found within these materials, please contact the Core Knowledge Foundation:

Core Knowledge Foundation

801 E. High St.

Charlottesville, VA 22902


Email: coreknow@coreknowledge.org

Core Knowledge Curriculum Series<sup>™</sup> Series Editor-in-Chief E. D. Hirsch, Jr.

# CKHG™


### Core Knowledge HISTORY AND GEOGRAPHY

### **England in the Golden Age** *Core Knowledge Sequence* History and Geography 5



### What is the Core Knowledge Sequence?

The *Core Knowledge Sequence* is a detailed guide to specific content and skills to be taught in grades K–8 in language arts, history, geography, mathematics, science, and the fine arts. In the domains of world and American history and geography, the *Core Knowledge Sequence* outlines topics that build chronologically or thematically grade by grade.



**For which grade levels is this book intended?** In general, the content and presentation are appropriate for readers from the upper elementary grades through middle school.

For teachers and schools following the *Core Knowledge Sequence*, this book is intended for Grade 5 and is part of a series of **Core Knowledge HISTORY AND GEOGRAPHY** units of study.

For a complete listing of resources in the Core Knowledge HISTORY AND GEOGRAPHY series, visit www.coreknowledge.org.

### **CKHG**<sup>™</sup> Core Knowledge History and Geography

A comprehensive program in world and American history and geography, integrating topics in civics and the arts, exploring civilizations, cultures, and concepts specified in the **Core Knowledge Sequence** (content and skill guidelines for grades K–8).

### Core Knowledge HISTORY AND GEOGRAPHY

units at this level include:

- 1. World Lakes
- 2. Maya, Aztec, and Inca Civilizations
- 3. The Age of Exploration
- 4. The Renaissance
- 5. The Reformation
- 6. England in the Golden Age
- 7. Early Russia
- 8. Feudal Japan
- 9. The Geography of the United States
- 10. Westward Expansion Before the Civil War
- 11. The Civil War
- 12. Westward Expansion After the Civil War
- 13. Native Americans: Cultures and Conflicts

www.coreknowledge.org

Core Knowledge Curriculum Series<sup>™</sup> Series Editor-in-Chief E. D. Hirsch, Jr.