



Domain 2: Families and Communities Activity Pages

PRESCHOOL

Core Knowledge Language Arts®



Creative Commons Licensing

This work is licensed under a Creative Commons Attribution-NonCommercial-ShareAlike 3.0 Unported License.



You are free:

to Share — to copy, distribute and transmit the work **to Remix** — to adapt the work

Under the following conditions:

Attribution — You must attribute the work in the following manner:

This work is based on an original work of the Core Knowledge® Foundation made available through licensing under a Creative Commons Attribution-NonCommercial-ShareAlike 3.0 Unported License. This does not in any way imply that the Core Knowledge Foundation endorses this work.

Noncommercial — You may not use this work for commercial purposes.

Share Alike — If you alter, transform, or build upon this work, you may distribute the resulting work only under the same or similar license to this one.

With the understanding that:

For any reuse or distribution, you must make clear to others the license terms of this work. The best way to do this is with a link to this web page:

http://creativecommons.org/licenses/by-nc-sa/3.0/

Copyright © 2014 Core Knowledge Foundation www.coreknowledge.org

All Rights Reserved.

Core Knowledge Language Arts, Listening & Learning, and Tell It Again! are trademarks of the Core Knowledge Foundation.

Trademarks and trade names are shown in this book strictly for illustrative and educational purposes and are the property of their respective owners. References herein should not be regarded as affecting the validity of said trademarks and trade names.

CREDITS

Every effort has been taken to trace and acknowledge copyrights. The editors tender their apologies for any accidental infringement where copyright has proved untraceable. They would be pleased to insert the appropriate acknowledgment in any subsequent edition of this publication. Trademarks and trade names are shown in this publication for illustrative purposes only and are the property of their respective owners. The references to trademarks and trade names given herein do not affect their validity.

WRITERS

Public Domain Rain, Rain Go Away; Teddy Bear

IMAGES

Amy Wummer Activity Pages 1-1; 10-1

Barbara L. Gibson Activity Pages 2-1, 2-2; 2-4; 6-1; 6-2; 11-1;

11-2; 13-1; 15-1; 15-2

Shutterstock Cover; Title Page; Activity Page 5-1

Regarding the Shutterstock items listed above, please note: "No person or entity shall falsely represent, expressly or by way of reasonable implication, that the content herein was created by that person or entity, or any person other than the copyright

holder(s) of that content."



Dear Family Member

instruments. what words are, practicing rhyming, drawing and painting, and playing musical We will learn all kinds of words to describe families. We will also be talking about learning all about families and how they love us and help us grow and change! Your child probably already likes to talk about his/her family. At school, we will be

Below are some suggestions for activities you might do at home to help your child remember what they are learning about at school:

1. Read Aloud Each Day

to and label the various family members who are characters in the story. talk about the title of the book and what it might mean. As you read books, point Children love hearing stories, especially before bedtime. Before you read a book

Sing Nursery Rhymes

on this back of this letter—have your child recite the rhyme and talk with your share your own favorite nursery rhymes with your child child about the words in the song that rhyme (away, day, play). You could also Rain Go Away," and "Five Little Monkeys." The words to "Rain, Rain Go Away" are language. Your child may come home singing and doing the motions for "Rain, Nursery rhymes are a fun way for children to learn the rhythm and sounds of

Talk About Chores and Daily Routines

they are, why they are important, and how you help your child do things that tasks, such as pushing in chairs, brushing teeth, or putting away toys. are difficult to do alone. In class, your child will be introduced to jobs in the routines and chores expected of him or her. Make these simple and attainable classroom. You might make a daily schedule that shows your child the daily As you and your child do chores and routines each day, talk about what

Practice Drawing

child to draw pictures of his or her family or have your child illustrate his or her practice at home by drawing with crayons and thick markers. Encourage your own daily schedule Your child is doing lots of activities to develop fine motor skills. Have your child



Show and Tell: Family Celebrations and Traditions

representative of your family's favorite celebration for your child to share with the celebration, or holiday. Discuss why it is important to your family and what you do to celebrate or honor a tradition. Please send in an object or photograph that is class. For example, if your child likes to celebrate his/her birthday with a birthday Later in this domain, our class will be exploring different family traditions and celebrations. Talk with your child about his or her favorite family tradition, cake, you might send in a birthday candle for your child to show.

Rain, Rain Go Away

Little [child's name] wants to play. Come again another day, Rain, rain, go away, Rain, rain, go away.

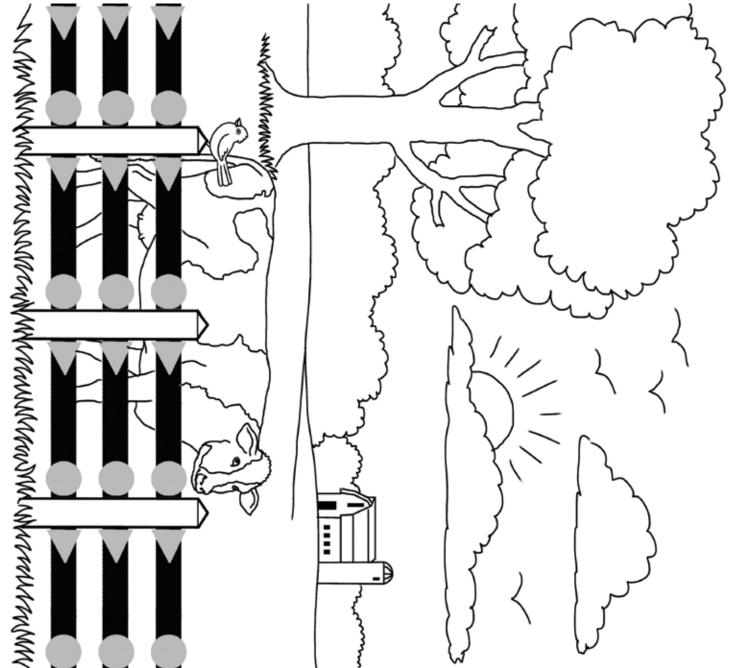


My Horse

My horse's legs are tall and fine. Top to bottom, make a line. Make it straight and make it tall. Top to bottom, one and all.

The Fence

No bumps or wiggles, now look at that! Make a line from left to right. Left to right, make it flat-The fence is long and painted white.




Dear Family Member,

object to school with your child for Show and Tell. child about your favorite family tradition and answer the questions below. Send this form and the photograph that is important to a tradition or holiday your family celebrates. Then, talk with your favorite family tradition with the whole class. First, help your child pick out an object, picture, or During our Families and Communities domain, your child will have a chance to share a



Share a Family Tradition

	$\dot{\wp}$		2		
	What object or picture is your child bringing to school for Show and Tell? Why is it special?		How does your family celebrate this special occasion?		What is a tradition or holiday that your family loves to celebrate? When do you celebrate it?





My Horse

My horse's legs are tall and fine. Top to bottom, make a line. Top to bottom, one and all. Make it straight and make it tall.

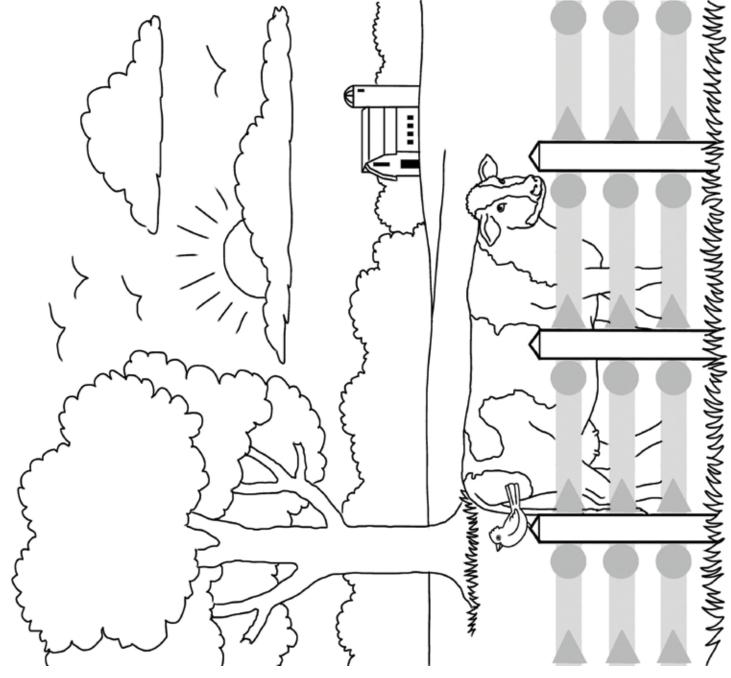
The Fence

The fence is long and painted white.

Make a line from left to right.

Left to right, make it flat-

No bumps or wiggles, now look at that!



Dear Family Member,

poem to your child and talk about how your own family works and plays Traditions questionnaire along with an object or picture for Show and Tell together. Please remember to send in your Family Celebrations and Today your child listened to a read-aloud about families. Read the



and Play Together Families Work

and play. Families do activities, like sing and work

All of us like family time each and every day.

her brother Ted. Nevaeh really likes to play and so does

while Daddy makes the bed They jump and wrestle on the floor

hide-and-seek in the dark! play with their dogs in the park. Some families go to the movies. Some Carla's family likes riding bikes and playing

her, and try to stay out of sight. chores in the morning and at night." Tova and Ben's mom always says, "Do your They sometimes pretend they can't hear

Some moms say, "Please wash the dishes." and change your smelly socks!" But all moms say, "Please take a shower Others, "Please wipe the countertops."







Some Dads make you breakfast.
Others put you to bed.
Parents help you stay organized and make sure that you're well-fed.







Tito brushes his teeth after breakfast and at bedtime, too.
Mona's job is to walk her dog, Maggie, and give her toys to chew.

"No TV until after dinnertime!" says Grandpa while he cooks.
"Your dad will help with homework and then we'll read a book."

"Do you know how much I love you?"
Moms repeat these words each day.
So despite all the chores and homework, home's where kids are happy to stay.



My Horse

My horse's legs are tall and fine. Top to bottom, make a line. Top to bottom, one and all. Make it straight and make it tall.


The Fence

The fence is long and painted white.

Make a line from left to right.


Left to right, make it flat-

No bumps or wiggles, now look at that!



Big Gumball Machine

First look at the color blocks and talk about the colors. Then ask your child to find gumballs that match each of the color blocks.







Families and Communities: Letter 2



Dear Family Member

and painting, and learning to blend compound words.. will also be talking about what words and letters are, practicing rhyming, drawing about family traditions and celebrations, communities, and community helpers. We There are many exciting things about being a human being. We are learning all

remember what they are learning about at school: Below are some suggestions for activities you might do at home to help your child

1. Read Aloud Each Day

to right, top to bottom). You could also count words on a page with your child as you read remember to talk about the words on the page and the direction you read (left Children love hearing stories, especially before bedtime. As you read each book

Sing Nursery Rhymes

this rhyme. You could also share your own favorite nursery rhymes with your child are on this back of this letter—have your child show you the motions that go with language. Your child may come home singing and doing the motions for "Teddy Bear, Teddy Bear" and "A Tisket, A Tasket." The words to "Teddy Bear, Teddy Bear" Nursery rhymes are a fun way for children to learn the rhythm and sounds of

Practice Rhyming

practice at home by identifying rhyming words in nursery rhymes and in every Your child is doing lots of activities to practice rhyming at school. Have your child conversations

Practice Drawing

encourage him/her to show you the writing strokes he/she is learning in school. and diagonal lines, circles, crosses, and x's. As your child draws with crayons, At school your child is practicing writing strokes by drawing horizontal, vertical,



Teddy Bear

Teddy bear, teddy bear, touch the ground. Teddy bear, teddy bear, climb the stairs. Teddy bear, teddy bear, comb your hair. Teddy bear, teddy bear, turn off the light Teddy bear, teddy bear, say goodnight. Teddy bear, teddy bear, turn around.



Baby Goat

Now let's slide the other way-Slide down the line and keep it straight Start up top and down you go. The newborn goat runs to and fro. Top to bottom, hey, hey, hey. Top to bottom, you're doing great.

The Piglets

Don't stop now, we've just begun! Down and around the circle goes. Draw the faces one by one. The piglet sniffs with a big round nose **o**) 0 0 0


Baby Goat

Slide down the line and keep it straight-Start up top and down you go. Top to bottom, hey, hey, hey. Now let's slide the other way-Top to bottom, you're doing great. The newborn goat runs to and fro.

The Piglets

The piglet sniffs with a big round nose—

Draw the faces one by one.








The Piglets


The piglet sniffs with a big round nose—



Tropical Fish

Directions: Show your child the fish and their diagonal stripes. Ask him/her to make more stripes by drawing the same kind of lines on the fish. Hold your child's hand gently to show him/her how to always start from the top.





CORE KNOWLEDGE LANGUAGE ARTS

Series Editor-in-Chief E. D. Hirsch, Jr.

PRESIDENT

Linda Bevilacqua

EDITORIAL **S**TAFF

Carolyn Gosse, Senior Editor - Preschool Khara Turnbull, Materials Development Manager Michelle L. Warner, Senior Editor - Listening & Learning

Mick Anderson Robin Blackshire Maggie Buchanan

Paula Coyner Sue Fulton

Sara Hunt Erin Kist Robin Luecke

Rosie McCormick

Cynthia Peng Liz Pettit

Deborah Samley Lauren Simmons

Ellen Sadler

Diane Auger Smith Sarah Zelinke

Design and Graphics Staff

Scott Ritchie, Creative Director

Kim Berrall Michael Donegan Liza Greene

Matt Leech Bridget Moriarty Lauren Pack

CONSULTING PROJECT MANAGEMENT SERVICES

ScribeConcepts.com

ADDITIONAL CONSULTING SERVICES

And Blanchette

Ang Blanchette Dorrit Green

Carolyn Pinkerton

ACKNOWLEDGMENTS

the enterprise alone. To helpers named and unnamed we are deeply grateful. know the depth of our gratitude; others may be surprised to find themselves thanked publicly for help they gave quietly and generously for the sake of These materials are the result of the work, advice, and encouragement of numerous individuals over many years. Some of those singled out here already

CONTRIBUTORS TO EARLIER VERSIONS OF THESE MATERIALS

Elizabeth B. Rasmussen, Laura Tortorelli, Rachael L. Shaw, Sivan B. Sherman, Miriam E. Vidaver, Catherine S. Whittington, Jeannette A. Williams Ted Hirsch, Danielle Knecht, James K. Lee, Diane Henry Leipzig, Martha G. Mack, Liana Mahoney, Isabel McLean, Steve Morrison, Juliane K. Munson, Susan B. Albaugh, Kazuko Ashizawa, Nancy Braier, Kathryn M. Cummings, Michelle De Groot, Diana Espinal, Mary E. Forbes, Michael L. Ford

development of this program. We would like to extend special recognition to Program Directors Matthew Davis and Souzanne Wright who were instrumental to the early

SCHOOLS

Academy, Three Oaks Elementary, West Manor Elementary. Sequoyah Elementary School, South Shore Charter Public School, Spartanburg Charter School, Steed Elementary School, Thomas Jefferson Classical PS 104Q (The Bays Water), PS 214K (Michael Friedsam), PS 223Q (Lyndon B. Johnson School), PS 308K (Clara Cardwell), PS 333Q (Goldie Maple Academy) Academy, New York City PS 26R (The Carteret School), PS 30X (Wilton School), PS 50X (Clara Barton School), PS 96Q, PS 102X (Joseph O. Loretan), their invaluable advice: Capitol View Elementary, Challenge Foundation Academy (IN), Community Academy Public Charter School, Lake Lure Classical We are truly grateful to the teachers, students, and administrators of the following schools for their willingness to field test these materials and for Academy, Lepanto Elementary School, New Holland Core Knowledge Academy, Paramount School of Excellence, Pioneer Challenge Foundation

support to teachers using these materials in their classrooms was critical. And a special thanks to the CKLA Pilot Coordinators Anita Henderson, Yasmin Lugo-Hernandez, and Susan Smith, whose suggestions and day-to-day





Domain 2: Families and Communities Activity Pages

PRESCHOOL

The Core Knowledge Foundation www.coreknowledge.org